2022-23 SEASON WILKES-BARRE/SCRANTON PENGUINS

PLAYER BIOS AND SEASON STATS



OCT. 22, 2022 vs. HARTFORD WOLF PACK

BIOS & STATS

	WILK	ES-I	BAR	RRE/	SCR	ANTON	I PENGU	INS ROSTER	(AS	OF OC	т. 19)	
No.	Player	Pos.	Shot	Height	Weight	DOB (Age)	Hometown	2021-22 Team		2021-	22 Stati	stics	
	SKATERS (25)								GP	G	Α	PTS	PIM
3	ST. IVANY, Jack*	D	R	6'3"	195		Manhattan Beach, C.	A Boston College (NCAA)	35	4	20	24	6
4	FEDUN, Taylor	D	R	6'1"	200	6/4/1988 (33)	Edmonton, AB	W-B/Scranton (AHL)	44	5	11	16	18
7	REINKE, Mitch	D	R	5'11"	181	2/4/1996 (26)	Hugo, MN	W-B/Scranton (AHL)	63	3	24	27	6
10	O'CONNOR, Drew	LW	L	6'3"	200	6/9/1998 (24)	Chatham, NJ	Pittsburgh (NHL)	22	3	2	5	4
								W-B/Scranton (AHL)	33	12	20	32	19
14	FRASCA, Jordan*	LW	L	6'2"	184	7/5/2001 (21)	Caledon, ON	Kingston (OHL)	61	42	45	87	30
15	SWOYER, Colin*	D	R	6'0"	185	3/31/1998 (24)	Hinsdale, IL	Michigan Tech (NCAA)	36	5	18	23	22
								W-B/Scranton (AHL)	5	0	0	0	2
17	ANSONS, Raivis*	LW	L	6'1"	190	1/29/2002 (20)	Rīga, LAT	Baie-Comeau (QMJHL)	19	6	18	24	6
								Saint John (QMJHL)	37	12	24	36	21
18	CAGGIULA, Drake	LW	L	5'10"	176	6/20/1994 (28)	Pickering, ON	Buffalo (NHL)	18	2	3	5	4
19	NYLANDER, Alex	RW	R	6'1"	192	3/2/1998 (24)	Stockholm, SWE	Rockford (AHL)	23	8	4	12	2
								W-B/Scranton (AHL)	44	14	16	30	8
20	SVEJKOVSKY, Lukas	RW	R	5'9"	170	11/28/2001 (20)	Point Roberts, WA	Medicine Hat (WHL)	24	13	17	30	22
								Seattle (WHL)	33	22	24	46	38
21	ANDONOVSKI, Corey*	RW	R	6'1"	195	3/26/1999 (23)	Uxbridge, ON	Princeton (NCAA)	31	10	12	22	34
								W-B/Scranton (AHL)	5	0	0	0	2
22	POULIN, Sam	LW	L	6'2"	213	2/25/2001 (21)	Blainville, QC	W-B/Scranton (AHL)	72	16	21	37	51
23	DEVANE, Jamie	LW	L	6'5"	239	2/20/1991 (31)	Mississauga, ON	W-B/Scranton (AHL)	27	3	1	4	35
28	SIKURA, Tyler	С	L	6'0"	185	5/18/1992 (30)	Aurora, ON	Cleveland (AHL)	75	15	21	36	45
34	LÉGARÉ, Nathan	RW	R	6'0"	208	1/11/2001 (21)	Montréal, QC	W-B/Scranton (AHL)	57	7	9	16	30
39	OLSON, Kyle	RW	R	5'11"	180	3/22/1999 (23)	Calgary, AB	W-B/Scranton (AHL)	71	12	9	21	68
42	SMITH, Ty	D	L	5'11"	180	3/24/2000 (22)	Lloydminster, AB	New Jersey (NHL)	66	5	15	20	22
44	GRUDEN, Jonathan	LW	L	6'0"	170	5/4/2000 (22)	Rochester Hills, MI	W-B/Scranton (AHL)	75	10	17	27	78
47	HOUDE, Sam*	С	L	6'0"	172	3/8/2000 (22)	Blainville, QC	W-B/Scranton (AHL)	19	1	5	6	6
								Wheeling (ECHL)	31	13	30	43	38
48	PUUSTINEN, Valtteri	RW	R	5'9"	183	6/4/1999 (22)	Kuopio, FIN	Pittsburgh (NHL)	1	0	1	1	0
								W-B/Scranton (AHL)	73	20	22	42	14
49	GLOVER, Ty*	С	L	6'3"	200	10/1/2000 (21)	London, ON	Vestern Michigan (NCAA)	39	8	13	21	48
	-							W-B/Scranton (AHL)	2	0	0	0	0
51	HÅLLANDER, Filip*	LW	L	6'1"	196	6/29/2000 (21)	Timrå, SWE	Pittsburgh (NHL)	1	0	0	0	0
	-							W-B/Scranton (AHL)	61	14	14	28	22
52	FRIEDMAN, Mark	D	R	5'11"	185	12/25/1995 (26)	Toronto, ON	Pittsburgh (NHL)	26	1	4	5	23
						,		W-B/Scranton (AHL)	2	0	0	0	2
55	LIZOTTE, Jon	D	L	6'0"	210	11/10/1994 (27)	Grand Forks, ND	Minnesota (NHL)	1	0	0	0	2
						. ,	-	lowa (AHL)	56	2	7	9	23
61	OUELLET, Xavier	D	L	6'0"	200	7/29/1993 (29)	Terrebonne, QC	Laval (AHL)	61	8	33	41	47
	GOALTENDERS (2)		Glove			. ,		· · · ·	GP	W-L-OT	GAA	SV%	SO
31	LINDBERG, Filip*	G	L	6'1"	188	1/31/1999 (23)	Espoo, FIN	W-B/Scranton (AHL)	7	4-2-0	2.76	.915	0
40	TOKARSKI, Dustin	G	L	6'0"	198	9/16/1989 (33)	Watson, SK	Buffalo (NHL)	29	10-12-5	3.27	.899	1
	* = rookie												

PRONUNCIATION GUIDE

31	Filip Lindberg	LIHND-berg	4 €
33	Taylor Gauthier	GOH-tee-ay	
37	Tommy Nappier	NAY-pee-uhr	
40	Dustin Tokarski	toh-KAWR-skee	4 €
2	look Ch. Ivenu		4-
3	Jack St. Ivany	SAYNT IE-vuh-nee	€ €
4	Taylor Fedun	feh-DOON	€ €
5	Chris Ortiz	orr-TEEZ	∎€
7	Mitch Reinke	RIHN-kee	4
13	Matthew Quercia	KOHR-see-uh	
14	Jordan Frasca	FRAH-skuh	€ €
15	Colin Swoyer	SWOY-uhr	€ €
16	Brooklyn Kalmikov	KAHL-mih-kawv	
17	Raivis Ansons	RIE-vihs AHN-sawns	€ €
18	Drake Caggiula	kah-JOO-luh	€
19	Alex Nylander	NEE-lahn-duhr	4 €
20	Lukas Svejkovsky	svay-KAWV-skee	€ €
21	Corey Andonovski	AHN-doh-nawv-skee	€ €
22	Sam Poulin	POO-lahn	€ €
23	Jamie Devane	duh-VAHN	4 €
24	Josh Maniscalco	man-ihs-KAHL-koh	
28	Tyler Sikura	sih-KYUR-ah	4
34	Nathan Légaré	leh-gah-REH	4
47	Sam Houde	HOOD	4
48	Valtteri Puustinen	VAWLT-ay-ree POO-stee-nehn	4 €
51	Filip Hållander	HAH-lahn-duhr	4 €
52	Mark Friedman	FREED-mihn	€
55	Jon Lizotte	lih-ZAWT	4 €
58	Clay Hanus	HAW-nuhs	
61	Xavier Ouellet	ex-AY-v'yur wah-LEHT	4 {

WILKES-BARRE/SCRANTON PENGUINS STAFF

J.D. FORREST – HEAD COACH

J.D. Forrest is entering his third season as head coach of the Wilkes-Barre/Scranton Penguins. It is also his seventh season with the club overall. Forrest, 41, spent the previous four seasons with Wilkes-Barre/Scranton as an assistant coach. Originally hired by the Penguins organization on Aug. 2, 2016, he officially earned promotion to the head coaching position on Sept. 11, 2020.

In his first four seasons as an assistant in Northeastern Pennsylvania, Forrest was responsible for mentoring the Penguins' defense and coaching the team's penalty kill unit. Forrest's penalty kill led the league in his first season behind the bench (2016-17) and had a top 10 success rate over the course of those four years as an assistant (82.8%).

Prior to joining Wilkes-Barre/Scranton, Forrest spent the 2015-16 season coaching Red Bull Salzburg's farm team in Austria. With Salzburg, Forrest went 32-22 in the international Red Bull Hockey Series and was unbeaten (4-0) in its season-ending tournament. Before coaching Salzburg's farm team, he served as an assistant coach for the U.S. National Team Development Program in 2014-15. While with the USNTDP, Forrest had the opportunity to mentor future top NHL draft picks Matthew Tkachuk, Clayton Keller, Luke Kunin and Auston Matthews. He won a gold medal with the team at the IIHF U18 World Junior Championship and has continued to maintain a coaching relationship with USA Hockey, as he has served on the U.S. coaching staff at the 2017 and 2021 Hlinka-Gretzky Cup, as well as various showcase events.

Forrest also played for the USNTDP before embarking on a successful collegiate career and nine years as a pro. In 2000, the Auburn, New York native was named NAHL Defenseman of the Year after leading the USNTDP-U18 team with 34 points. That summer, Forrest was drafted in the sixth round (181st overall) by the Carolina Hurricanes. He played four years at Boston College, where he led the team's defensemen in goals at the end of all four seasons and topped Eagles blueliners in points at the end of three. Forrest ultimately accrued 97 points (24G-73A) in 144 NCAA games and won the National Title in 2001. He went on to play for the Albany River Rats and Worcester Sharks in the AHL during the 2007-08 campaign. He also logged seasons as a pro overseas in Finland, Sweden, Switzerland and Germany.

KEVIN PORTER – ASSISTANT COACH

Kevin Porter is entering his third season behind the bench with the Penguins, all of which have been as a member of Forrest's staff. He was hired by Wilkes-Barre/Scranton on Jan. 11, 2021 after spending several months as a volunteer coach for the USNTDP-U18 club. The 36-year-old from Northville, Michigan had just wrapped up a 12-year career as a pro, including two decorated seasons in the Penguins organization.

Porter appeared in 85 contests with Wilkes-Barre/Scranton from 2015-2017. Porter was part of the Penguins' Kilpatrick Trophy-winning squad as regular season champions in 2016-17, a season in which he set a career-best with 46 points. He also played 43 games for the Pittsburgh Penguins from 2015-2017 and had his name engraved on the Stanley Cup after Pittsburgh's championship win in 2016. Porter earned 58 points (29G-29A) in 249 NHL games while playing for the Penguins, Phoenix Coyotes, Buffalo Sabres and Colorado Avalanche. He produced 354 points (129G-225A) in 528 AHL contests while suiting up for Wilkes-Barre/Scranton, the San Antonio Rampage, Lake Erie Monsters, Rochester Americans and Grand Rapids Griffins. Porter represented Rochester at the 2013 AHL All-Star Classic, and he captained the Americans in four seasons (2012-13; 2017-20).

A fourth-round draft pick (119th overall) by Phoenix in 2004, Porter first made a name for himself as a dominant player at the University of Michigan. In four years with the Wolverines, he notched 85 goals and 98 assists for 183 points across 162 games. He won the Hobey Baker Award as the best player in men's college hockey at the end of his senior season, 2007-08.

SHELDON BROOKBANK – ASSISTANT COACH

Sheldon Brookbank is beginning his first season as Penguins assistant coach, but this is his sixth season behind the bench overall. Brookbank, 42, spent parts of the past four seasons as an assistant coach in the NHL for the Chicago Blackhawks. The native of Lanigan, Saskatchewan was hired to his current post by Wilkes-Barre/Scranton on Aug. 5, 2022.

Brookbank had a 16-year pro playing career, during which he racked up 853 games at the ECHL, AHL, NHL and KHL levels. 351 of those contests were logged in the NHL, where he suited up for Chicago, the Nashville Predators, New Jersey Devils and Anaheim Ducks. Brookbank, an undrafted free agent, hoisted the Stanley Cup as a player for Chicago in 2013.

He appeared in 367 AHL games with the Grand Rapids Griffins, Milwaukee Admirals, Cincinnati Mighty Ducks, Lowell Devils and Cleveland Monsters. He won the Eddie Shore Award as the AHL's best defensemen in 2006-07 with Milwaukee, when he led all league blueliners 38 assists and 53 points.

Brookbank's brother, Wade, spent two seasons (2006-07, 2009-10) as a player with Wilkes-Barre/Scranton, recording eight points (4G-4A) and 284 penalty minutes in 107 games.

FILIP LINDBERG GOALTENDER 6'1" 188 lbs. Jan. 31, 1999 (23)

Espoo, FIN

Catches: Left Contract: NHL 7th round (197th), 2019 by MIN

- ▼ Named AHL Goaltender of the Month for October 2021 after posting a 4-0-0 record, 1.71 goals against average and .942 save percentage. Suffered season-ending injury three games into November.
- ▼ Backstopped UMass to the 2021 NCAA National Championship and was named to the All-Tournament Team while allowing only one goal in three national tournament games and posting a 25-save shutout in the title game.
- ▼ Led all qualified, NCAA goalies with a .949 save percentage and 1.24 goals against average during the 2020-21 season. He also ranked 2nd with 5 shutouts.
- ▼ Registered an 18-save shutout in his only net appearance during Finland's gold medal-winning entry at the 2019 World Junior Championship.
- ▼ Topped all freshmen goalies and placed 2nd in the nation in goals against average (1.60) and save percentage (.934) in 2018-19.
- ▼ Named the U20 SM-liiga Scholastic Player of the Year while earning a spot on the league's Second All-Star Team in 2017-18.

0/ 11/2												
Season	Team	League	GP	Min	GΑ	SO	GAA	W	L	OT	Svs	Sv%
2018-19	University of Massachusetts	NCAA	17	940	25	4	1.60	11	4	0	356	.934
2019-20	University of Massachusetts	NCAA	18	944	30	2	1.91	8	5	2	379	.927
2020-21	University of Massachusetts	NCAA	15	919	19	5	1.24	10	1	4	357	.949
2021-22	Wilkes-Barre/Scranton Pen	guins AHL	7	370	17	0	2.76	4	2	0	184	.915
2022-23	Wilkes-Barre/Scranton Pen	guins AHL	1	37	2	0	3.22	0	0	0	12	.833
	Collegiate Totals		50	2803	74	11	1.58	29	10	6	1092	.937
	AHL Totals		8	407	2	0	2.80	4	2	0	196	.911
Last Wir	utout: n/a sist: n/a)) % (0/0) % (0/1)	Most 40+	t shots t saves saves: saves:	: 34 0	: 37	Most (Conse lebut:	cutive Oct.	<mark>Streak</mark> : Starts: 16, 2021	2	

CAREER STATISTICS:

DUSTIN TOKARSKI

6'0" 198 lbs. Sept. 16, 1989 (33) Watson, SK

GOALTENDER

Catches: Left Contract: NHL 5th round (122nd), 2008 by TB

- ▼ Two-time Calder Cup Champion, won with Norfolk in 2012 and Charlotte in 2019.
- ▼ Represented the Hamilton Bulldogs at the 2014 AHL All-Star Classic.
- \checkmark Led the AHL in wins (32) and tied for the 2nd-most shutouts (5) in 2011-12.
- ▼ Played the 4th-most minutes in the AHL while leading all rookie goalies in save percentage (.915) during his first season as a pro, 2009-10.
- ▼ Won the WHL Championship and Memorial Cup Championship in 2008, and he was named Memorial Cup MVP after posting a 1.72 goals against average and .953 save percentage in four games.
- ▼ Won gold with Canada at the 2009 IIHF World Junior Championship.

CAREER STATISTICS:

Season	Team	League	GP	Min	GA	SO	GAA	W	L	OT	Svs	Sv%
2006-07	Spokane Chiefs	WHL	30	1674	78	2	2.80	13	11	2	726	.903
2007-08	•	WHL	45	2543	87	6	2.05	30	10	3	1034	.922
	Spokane Chiefs	WHL	54	3264	107	7	1.97	34	18	2	1581	.937
2009-10	, Tampa Bay Lightning	NHL	2	44	3	0	4.06	0	0	0	13	.813
	Norfolk Admirals	AHL	55	3319	139	4	2.51	27	21	4	1493	.915
2010-11	Norfolk Admirals	AHL	46	2691	119	2	2.65	21	11	9	1088	.901
2011-12	Tampa Bay Lightning	NHL	5	244	14	0	3.45	1	3	1	102	.879
	Norfolk Admirals	AHL	45	2583	96	5	2.23	32	10	1	1013	.913
2012-13	Syracuse Crunch	AHL	33	1881	77	3	2.46	18	4	4	694	.900
	Hamilton Bulldogs	AHL	15	836	31	3	2.22	6	8	0	391	.927
2013-14	Montréal Canadiens	NHL	3	163	5	1	1.84	2	0	0	88	.946
	Hamilton Bulldogs	AHL	41	2375	94	1	2.38	20	12	4	1064	.919
2014-15	Montréal Canadiens	NHL	17	1005	46	0	2.75	6	6	4	463	.910
	Hamilton Bulldogs	AHL	2	119	5	0	2.52	1	1	0	57	.919
2015-16	Montréal Canadiens	NHL	6	226	12	0	3.18	1	3	0	86	.878
	St. John's IceCaps	AHL	10	613	29	0	2.84	1	1	0	288	.909
	San Diego Gulls	AHL	2	102	4	0	2.35	3	3	4	46	.920
2016-17	Anaheim Ducks	NHL	1	0	10	0	0.00	0	0	0	5	1.00
	San Diego Gulls	AHL	27	1578	77	1	2.93	17	8	1	675	.898
2017-18	Lehigh Valley Phantoms	AHL	39	2127	94	5	2.65	20	8	7	1012	.915
2018-19	Hartford Wolf Pack	AHL	21	1141	59	1	3.10	10	6	2	537	.901
	Charlotte Checkers	AHL	7	419	8	1	1.14	7	0	0	172	.956
2019-20	Wilkes-Barre/Scranton Penguins	AHL	18	914	30	1	1.97	9	5	2	366	.924
2020-21	Buffalo Sabres	NHL	13	729	43	0	3.54	2	8	2	404	.904
	Rochester Americans	AHL	2	120	5	0	2.51	1	1	0	68	.932
2021-22	Buffalo Sabres	NHL	29	1671	91	1	3.27	10	12	5	809	.899
2022-23	Wilkes-Barre/Scranton Penguins	AHL	2	123	4	0	1.94	1	0	1	45	.918
	AHL Totals		365	20941	871	27	2.50	194	99	39	9009	.912
	NHL Totals		76	4092	214	2	3.14	22	32	12	1970	.902
	Pro Totals		441	25034	1085	29	2.60	216	131	51	10979	.910

AHL CAREER MARKS:

Last Win: Oct. 21, 2022 vs. LAV **OT Record**: 20-18 Last Shutout: Dec. 20, 2019 vs. PRO SO Record: 13-21 Last Assist: Mar. 7, 2020 vs. BRI **SO Saves**: 65.3% (111/170) **Pen. Shots**: 80.0% (8/10) Total Points: 13

Most saves: 47 40+ saves: 8 **50+ saves**: 0

Most shots faced: 49 Longest Winning Streak: 13 Most Consecutive Starts: 15 AHL debut: Oct. 3, 2009 at HER NHL debut: Jan. 6, 2010 at FLA

JACK ST. IVANY DEFENSEMAN 6'3" 200 lbs. July 22, 1999 (23)

Manhattan Beach, CA

Shoots: Left Contract: NHL 4th round (112th), 2018 by PHI

- ▼ Helped Boston College win Hockey East in his first year with the program.
- ▼ Led Yale blueliners in goals (6) during his freshman season and topped the team's defensemen in points in both of his seasons as a Bulldog (2018-19; 2019-20).
- ▼ Represented the United States in its silver medal-winning entry at the 2019 World Juniors.
- ▼ Played alongside Penguins organization teammates Colin Swoyer and Matthew Quercia for two seasons (2016-17; 2017-18) with the Sioux Falls Stampede of the USHL.

CAREEF	R STATISTICS:			- Regu	ular Se	eason -				Pl	layoff	s	-
Season	Team	League	GP	G	А	PTS	PIM		GP	G	A	PTS	PIM
2018-19	Yale University	NCAA	30	6	8	14	20						
2019-20	Yale University	NCAA	32	1	15	16	18						
2020-21	Boston College	NCAA	18	1	5	6	6						
2021-22	Boston College	NCAA	35	4	20	24	6						
2022-23	Wilkes-Barre/Scranton	Penguins AHL											
	Collegiate Totals		115	12	48	60	50						
	AHL Totals												
Last Goa Last Assis	st: n/a Trick: n/a	PP Goals: 0 SH Goals: 0 OT Goals: 0 Pen. Shots: 0.0% (:0/0)	3-ро 4-ро	int ga int ga	mes: (mes: (mes: (mes: ())	A⊦ A⊦	ngest F IL Shoo IL deb IL deb	otouts ut: n/a	: 0.0% a)

TAYLOR FEDUN "C" DEFENSEMAN

> 6'1" 200 lbs. June 4, 1988 (34) Edmonton, AB

Shoots: Right Contract: NHL Undrafted

- ▼ Finished the 2016-17 season with the most assists (18) and points (23) among Rochester defensemen, despite playing in only 29 games.
- ▼ Scored back-to-back in both of his first two NHL games (Nov. 5 & Nov. 7, 2013).
- ▼ Selected as 2010-11 ECAC First Team All-Star after leading all conference D-men and ranking 2nd nationally among defenders with 7 power-play goals.
- ▼ Led Princeton defensemen in goals (10) and points (22) in 2010-11, one season after topping the team's rearguards in assists (14) and points (17).
- ▼ Majored in Mechanical and Aerospace Engineering at Princeton University and was named to the ECAC All-Academic Team all four years with the Tigers.

CAREER	R STATISTICS:			- Reg	ular Se	eason -				Pl	ayoff	s	-
Season	Team	League	GP	G	А	PTS	PIM		GP	G	A	PTS	PIM
2007-08	Princeton University	NCAA	32	4	10	14	32						
2008-09	Princeton University	NCAA	35	3	12	15	50						
2009-10	Princeton University	NCAA	31	3	14	17	34						
2010-11	Princeton University "C"	NCAA	29	10	12	22	38						
2011-12	Oklahoma City Barons	AHL	0	0	0	0	0						
2012-13	Oklahoma City Barons	AHL	70	8	19	27	30		17	3	3	6	6
2013-14	Edmonton Oilers	NHL	4	2	0	2	0						
	Oklahoma City Barons	AHL	65	10	28	38	51		3	0	1	1	4
2014-15	San Jose Sharks	NHL	7	0	4	4	4						
	Worcester Sharks	AHL	65	6	28	34	37		4	1	0	1	6
2015-16	Vancouver Canucks	NHL	1	0	1	1	0						
	Utica Comets	AHL	63	8	25	33	48		4	0	0	0	4
2016-17	Buffalo Sabres	NHL	27	0	7	7	16						
	Rochester Americans	AHL	29	5	18	23	29						
2017-18	Buffalo Sabres	NHL	7	0	1	1	2						
	Rochester Americans	AHL	45	3	13	16	32		3	0	0	0	2
2018-19	Rochester Americans	AHL	9	0	5	5	2						
	Dallas Stars	NHL	54	4	7	11	14		7	0	0	0	2
	Texas Stars	AHL	3	1	2	3	4						
2019-20	Dallas Stars	NHL	27	2	7	9	8		11	0	0	0	4
	Texas Stars	AHL	5	0	2	2	8						
2020-21	Texas Stars	AHL	2	0	0	0	4						
2021-22	Wilkes-Barre/Scranton Penguin		44	5	11	16	18						
2022-23	Wilkes-Barre/Scranton Penguin	s ^{"C"} AHL	3	0	0	0	0						
	AHL Totals		403	46	151	197	263		31	4	4	8	22
	NHL Totals		127	8	27	35	44		18	0	0	0	6
	Pro Totals		531	54	178	232	307		49	4	4	8	28
AHL CA	AREER MARKS:												
Last Goa	l: Feb. 27, 2022 vs. SYR PP Go	als : 21		2-р	oint go	ames:	34	Lor	ngest F	Point S	itreal	c : 5	
Last Assist: Feb. 15, 2022 at CLT SH Goals: 0						ames:		AH	IL Sho	otouts	: 0.0	% (0/0))
Last Hat Trick: n/a OT Goals: 4					4-point games: 2 AHL debut: Oct. 12, 201					2012 c	at LE		
Hat Trick	s: 0 Pen. S	hots : 0.0% (0/0)	5-p	oint go	ames:	0	NH	IL deb	ut: No	ov. 5,	2013 a	+ FLA

DEFENSEMAN 5'11" 181 lbs./ Feb. 4, 1996 (26) Hugo, MN

Shoots: Right Contract: AHL Undrafted

- ▼ Led all Utica defensemen with 10 assists and 12 points in 2020-21, despite being limited to 18 games.
- ▼ In 2018-19, he posted 33 assists to pace all Rampage blueliners, and his 45 points ranked first among all AHL rookie defensemen. That performance led to him being named to the AHL All-Rookie Team.
- ▼ Captured the WCHA Championship in both of his seasons with Michigan Tech (2016-17, 2017-18).
- ▼ Selected to the 2016-17 WCHA All-Rookie Team.

CAREEF	R STATISTICS:			- Regi	ular Se	eason -				Pl	layoff	s	-
Season	Team	League	GP	G	А	PTS	PIM		GP	G	Â	PTS	PIM
2016-17	Michigan Tech University	NCAA	41	6	14	20	20						
2017-18	Michigan Tech University	NCAA	35	3	21	24	31						
	St. Louis Blues	NHL	1	0	0	0	0						
2018-19	San Antonio Rampage	AHL	76	12	33	45	20						
2019-20	San Antonio Rampage	AHL	46	5	17	22	20						
2020-21	St. Louis Blues	NHL							1	0	0	0	0
	Utica Comets	AHL	18	2	10	12	2						
2021-22	Wilkes-Barre/Scranton P	enguins AHL	63	3	24	27	6		6	0	3	3	2
2022-23	Wilkes-Barre/Scranton P	enguins AHL	3	0	0	0	0						
	AHL Totals		206	22	84	106	48		6	0	3	3	2
	NHL Totals		1	0	0	0	0		1	0	0	0	0
	Pro Totals		207	22	84	106	48		7	0	3	3	2
	AREER MARKS:				• •			_					
	I: Apr. 16, 2022 vs. BRI	PP Goals: 13				ames:			gest P				
	st: Apr. 23, 2022 at SPR	SH Goals: 0				ames:						% (1/3)	
	Trick: n/a	OT Goals: 1	(0.(0))			ames:						2018 vs.	
Hat Trick	s : 0	Pen. Shots : 0.0%	(0/0)	5-p	oint g	ames:	0	NH	L debu	ut: Mo	ar. 31,	2016 a	IT ARI

DREW O'CONNOR LEFT WING 6'3" 200 lbs. June 9, 1998 (24)

Shoots: Left Contract: NHL Undrafted

- ▼ Topped all Wilkes-Barre/Scranton rookies in goals (7) and points (19) in 2020-21.
- ▼ Led Dartmouth with 21 goals and 33 points in 2019-20 en route to being named Ivy-League Player of the Year.
- ▼ Topped Dartmouth in goals during both of his seasons with the Big Green.

Chatham, NJ

- ▼ Measured 5-foot-8 at 18-years-old. Ended up 6-foot-3 by the time he signed his entry-level contract with Pittsburgh at 21-years-old.
- ▼ Named to the 2018 National Collegiate Development Conference All-Star Game as a member of the Boston Jr. Bruins.

CAREEF	R STATISTICS:			- Regu	ılar Se	eason -			Pl	layoff	s	-
Season	Team	League	GP	G	А	PTS	PIM	GP	G	A	PTS	PIM
2018-19	Dartmouth College	NCAA	34	17	9	26	14					
2019-20	Dartmouth College	NCAA	31	21	12	33	42					
2020-21	Manglerud Star	GET-ligae	n 7	6	4	10	8					
	Pittsburgh Penguins	NHL	10	0	1	1	2					
	Wilkes-Barre/Scranton Penguins	AHL	20	7	12	19	14					
2021-22	Pittsburgh Penguins	NHL	22	3	2	5	4					
	Wilkes-Barre/Scranton Penguins	AHL	33	12	20	32	19					
2022-23	Wilkes-Barre/Scranton Penguins	AHL	3	0	1	1	0					
	AHL Totals		56	19	33	52	33					
	NHL Totals		32	3	3	6	2					
	Pro Totals		95	28	40	68	43					

AHL CAREER MARKS:			
Last Goal: Apr. 16, 2022 vs. BRI	PP Goals: 7	2-point games: 13	Longest Point Streak: 5
Last Assist: Oct. 17, 2022 at UTC	SH Goals: 0	3-point games: 1	AHL Shootouts : 0.0% (0/2)
Last Hat Trick: n/a	OT Goals: 0	4-point games: 0	AHL debut: Mar. 6, 2021 at BNG
Hat Tricks: 0	Pen. Shots : 0.0% (0/0)	5-point games : 0	NHL debut: Jan. 26, 2021 at BOS

JORDAN FRASCA LEFT WING 6'2" 184 lbs. July 5, 2001 (21) Caledon, ON

Shoots: Left Contract: NHL Undrafted

- ▼ Junior career-best 42 goals placed 2nd on Kingston, while his 17 power-play goals ranked 2nd overall in the OHL in 2021-22.
- ▼ Posted back-to-back hat tricks on Dec. 11 and Dec. 12, 2021 against Niagara and Mississauga.
- ▼ The eldest of five hockey-playing siblings, followed by Jacob, Gabriel, Nick and Johnny.

CAREEF	R STATISTICS:			- Regi	Jar Se	eason -				P	ayoff	s	-
Season	Team	League	GP	G	А	PTS	PIM		GP	G	A	PTS	PIM
2017-18	Windsor Spitfires	OHL	11	1	1	2	2						
2018-19	Windsor Spitfires	OHL	60	9	14	23	10		4	0	0	0	0
2019-20	Kingston Frontenacs	OHL	58	15	28	43	45						
2021-22	Kingston Frontenacs	OHL	61	42	45	87	30		10	4	8	12	9
2022-23	Wilkes-Barre/Scranton Penguins	AHL											
	Junior Totals												
	AHL Totals												

AHL CAREER MARKS:			
Last Goal: n/a	PP Goals: 0	2-point games : 0	Longest Point Streak: 0
Last Assist: n/a	SH Goals: 0	3-point games: 0	AHL Shootouts : 0.0% (0/0)
Last Hat Trick: n/a	OT Goals: 0	4-point games: 0	AHL debut: n/a
Hat Tricks: 0	Pen. Shots : 0.0% (0/0)	5-point games: 0	NHL debut: n/a

COLIN SWOYER DEFENSEMAN 6'0" 180 lbs. Mar 31 1998 (24)

Mar. 31, 1998 (24) Hinsdale, IL Shoots: Right Contract: NHL Undrafted

- ▼ Paced Michigan Tech blueliners in points in his junior and senior years. He also led the team's defensemen in assists in three-straight seasons (2019-20, 2020-21, 2021-22).
- ▼ By posting 36 points (7G-29A) in 60 games with the Sioux Falls Stampede in 2016-17, he tied for the 4th-most points among USHL defensemen.
- ▼ Awarded with Sioux Falls' Community Service Award in 2016-17.
- ▼ Played alongside Penguins organization teammates Jack St. Ivany and Matthew Quercia for two seasons (2016-17; 2017-18) with the Sioux Falls Stampede of the USHL.

CAREE	R STATISTICS:			- Regi	ular Se	eason -				P	layoff	s	-
Season	Team	League	GP	G	А	PTS	PIM		GP	G	A	PTS	PIM
2018-19	Michigan Tech University	NCAA	36	2	9	11	28						
2019-20	Michigan Tech University	NCAA	39	4	17	21	32						
2020-21	Michigan Tech University	NCAA	30	3	14	17	24						
2021-22	Michigan Tech University	NCAA	36	5	18	23	22						
	Wilkes-Barre/Scranton Penguins	AHL	5	0	0	0	2		1	0	1	1	0
2022-23	Wilkes-Barre/Scranton Penguins	AHL											
	Collegiate Totals		141	14	58	72	106						
	AHL Totals		5	0	0	0	2		1	0	1	1	0
AHL CA	AREER MARKS:												
Last Goa Last Assis Last Hat Hat Trick	st: n/a SH G Trick: n/a OT G	pals: 0 pals: 0 pals: 0 pals: 0.0%	. (0/0)	3-ро 4-ро	oint go oint go	ames: ames: ames: ames: ames:	0 0	AH AH	gest Po L Shoo L debu L debu	touts : t : Ap	0.0% r. 13, 2	(0/0)	. CLT

6'1" 186 lbs. Jan. 29, 2002 (20) Rīga, LAT

LEFT WING

Shoots: Left Contract: NHL 5th round (149th), 2020 by PIT

- ▼ Won the 2022 Memorial Cup with the Saint John Sea Dogs, notching 5 points (1G-4A) in four tournament games.
- ▼ Topped Saint John with 5 points (2G-3A) during the 2022 QMJHL Playoffs.

RAIVIS ANSONS

- ▼ Spent a seasons and a half season in the QMJHL as a teammate of Nathan Légaré and Chris Ortiz with Baie-Comeau.
- ▼ Represented Latvia at the 2018, 2019 and 2021 IIHF Division-I A World Juniors.
- ▼ Made his debut in the Optibet Hokeja Līga (Latvia) for HS Rīga at 16-years-old.
- ▼ Won a championship in Latvia's U18 junior league with SK Rīga in 2016-17 when he was 15-years-old.

CAREEF	– – – Regular Season – – –						Playoffs						
Season	Team	League	GP	G	А	PTS	PIM		GP	G	Â	PTS	PIM
2018-19	HS Rīga	Latvia	28	6	8	14	56						
2019-20	Baie-Comeau Drakkar	ФМЈНL	60	13	22	35	43						
2020-21	HK Zemgale LLU	Latvia	10	3	8	11	43						
	Baie-Comeau Drakkar	ФМЈНL	9	2	4	6	9		2	0	0	0	0
2021-22	Baie-Comeau Drakkar	ФМЈНL	19	6	18	24	6						
	Saint John Sea Dogs	ФМЈНL	37	12	24	36	21		5	2	3	5	4
2022-23	Wilkes-Barre/Scranton Pengu	ins AHL	2	0	0	0	0						
	Junior Totals		125	33	68	101	79		7	2	3	5	4
	AHL Totals		2	0	0	0	0						
Last Goa Last Assis	st: n/a SH G Trick: n/a OT G	oals: 0 Joals: 0 Joals: 0 Shots: 0.0% (1	0/0)	3-ро 4-ро	int ga int ga	imes: (imes: (imes: (imes: () 0	AI AI	ngest I HL Sho HL deb HL deb	otouts out: 0	:: 0.0° ct. 15,	% (0/0	

5'10" 176 lbs. June 20, 1994 (28) Whitby, ON

LEFT WING

Shoots: Left Contract: NHL Undrafted

- ▼ Spent the 2019-20 season as a teammate of Alex Nylander with the Chicago Blackhawks.
- ▼ Topped Edmonton rookies with 7 goals and 18 points during the 2016-17 season.

DRAKE CAGGIULA

- ▼ Captured the 2016 NCAA National Championship and was named the National Tournament MVP by scoring in all four of the Fighting Hawks' tournament games and racking up 7 points (6G-1A).
- ▼ Received the Glenn "Red" Jarrett Male Athlete of the Year Award in 2015-16, given annually to the most outstanding male athlete across all University of North Dakota sports.
- ▼ Ranked 2nd on the University of North Dakota in both goals (25) and points (51) during his senior season, 2015-16. His 25 tallies were also tied for 5th in the country and helped earn him NCHC First All-Star Team honors.
- ▼ Led the University of North Dakota with 18 goals and 36 points during his junior campaign, 2014–15.
- ▼ Won the 2012 OJHL Championship and was named OJHL Playoffs MVP after producing 37 points (17G-20A) in 23 postseason games for the Stouffville Spirit.

CAREER	R STATISTICS:	: Regular Season							– – – – Playoffs – – – –						
Season	Team	League	GP	G	А	PTS	PIM		GP	G	A	PTS	PIM		
2012-13	University of North Dakota	NCAA	39	8	8	16	31								
2013-14	University of North Dakota	NCAA	42	11	13	24	52								
2014-15	University of North Dakota	NCAA	42	18	18	36	30								
2015-16	University of North Dakota	NCAA	39	25	26	51	60								
2016-17	Edmonton Oilers	NHL	60	7	11	18	16		13	3	0	3	25		
2017-18	Edmonton Oilers	NHL	67	13	7	20	37								
2018-19	Edmonton Oilers	NHL	29	7	4	11	16								
	Chicago Blackhawks	NHL	26	5	7	12	12								
2019-20	Chicago Blackhawks	NHL	40	9	6	15	32		8	1	2	3	2		
2020-21	Arizona Coyotes	NHL	27	1	6	7	15								
	Buffalo Sabres	NHL	11	2	1	3	4								
2021-22	Buffalo Sabres	NHL	18	2	3	5	4								
2022-23	Wilkes-Barre/Scranton Penguins	AHL	3	0	1	1	0								
	AHL Totals		3	0	1	1	0								
	NHL Totals		278	46	45	91	136		21	4	2	6	27		
	Pro Totals		281	46	46	92	136		21	4	2	6	27		

AHL CAREER MARKS:			
Last Goal: n/a	PP Goals: 0	2-point games : 0	Longest Point Streak: 1
Last Assist: Oct. 21, 2022 vs. LAV	SH Goals: 0	3-point games : 0	AHL Shootouts : 0.0% (0/0)
Last Hat Trick: n/a	OT Goals: 0	4-point games: 0	AHL debut: Oct. 15, 2022 vs. LV
Hat Tricks: 0	Pen. Shots : 0.0% (0/0)	5-point games : 0	NHL debut: Nov. 19, 2016 at DAL

RIGHT WING 6'1" 192 lbs. Mar. 2, 1998 (24) Calgary, AB

Shoots: Right Contract: NHL 1st round (8th), 2016 by BUF

▼ Acquired in a trade by Pittsburgh from Chicago on Jan. 5, 2021 in exchange for Sam Lafferty.

LEX NYLANDER

- ▼ Turned pro with Rochester in 2016-17, making him the youngest player in the AHL at the time (18 years, 7 months, 12 days).
- ▼ Led Rochester rookies in goals (10), assists (18), points (28), power-play goals (3), power-play assists (10) and power-play points (13) in 2016-17.
- ▼ Played with WBS captain Taylor Fedun as well as Penguins assistant coach Kevin Porter during his tenure with the Amerks. Also skated with Drake Caggiula for one season (2019-20) in Chicago.
- ▼ Led the Mississauga Steelheads in goals, assists and points during both the 2015-16 regular season and 2016 OHL Playoffs. His performance led to him being named to the OHL All-Rookie Team.
- ▼ Represented Sweden three times at the World Junior Championship (2016, 2017, 2018) and led the team in points all three years.
- ▼ Father is Michael Nylander, who played 15 NHL seasons. Brother is William Nylander, who was also drafted 8th overall (2014) and plays for the Toronto Maple Leafs.

CAREEF		– – – Regular Season – – –						Playoffs						
Season	Team	League	GP	G	А	PTS	PIM		GP	G	Â	PTS	PIM	
2014-15	AIK	Allsvenskan	3	0	0	0	0							
2015-16	Mississauga Steelheads	OHL	57	28	47	75	18		6	6	6	12	2	
2016-17	Buffalo Sabres	NHL	4	0	1	1	0							
	Rochester Americans	AHL	65	10	18	28	6							
2017-18	Buffalo Sabres	NHL	3	1	0	1	0							
	Rochester Americans	AHL	51	8	19	27	10		3	0	0	0	0	
2018-19	Buffalo Sabres	NHL	12	2	2	4	4							
	Rochester Americans	AHL	49	12	19	31	12							
2019-20	Chicago Blackhawks	NHL	65	10	16	26	10		8	0	0	0	2	
2020-21	Chicago Blackhawks	NHL												
2021-22	Rockford IceHogs	AHL	23	8	4	12	2							
	Wilkes-Barre/Scranton Penguins	AHL	44	14	16	30	8		6	3	3	6	0	
2022-23	Wilkes-Barre/Scranton Penguins	AHL	3	2	2	4	0							
	AHL Totals		235	54	78	132	38		9	3	2	6	0	
	NHL Totals		84	13	19	32	14		8	0	0	0	2	
	Pro Totals		322	67	97	164	52		17	3	3	6	2	

AHL CAREER MARKS:			
Last Goal: Oct. 21, 2022 vs. LAV	PP Goals: 18	2-point games: 22	Longest Point Streak: 6
Last Assist: Oct. 17, 2022 at UTC	SH Goals: 0	3-point games: 2	AHL Shootouts: 27.3% (3/11)
Last Hat Trick: n/a	OT Goals: 1	4-point games: 1	AHL debut: Oct. 14, 2016 vs. HER
Hat Tricks: 0	Pen. Shots : 0.0% (0/0)	5-point games: 0	NHL debut: Apr. 3, 2017 vs. TOR



Nov. 23, 2001 (20) Point Roberts, WA Shoots: Right Contract: NHL 4th round (108th), 2020 by PIT

- ▼ Placed 3rd in the 2022 WHL Playoffs with 28 points and tied for 1st with 17 assists. He also rattled off an 11-game point streak (5G-12A) with Seattle during that postseason run.
- ▼ Led Medicine Hat with 13 goals and 30 points at season's end despite being traded 24 games into the 2021-22 campaign.
- ▼ Won a BCHL Championship with the Wenatchee Wild in 2018.
- ▼ Sister, Ava, is entering her freshman season as a defenseman for Colgate University.
- ▼ Father, Jaroslav, was drafted 17th overall by the Washington Capitals in 1996. He played 113 NHL games for Washington and the Tampa Bay Lightning in addition to winning the Red Garrett Memorial Award as AHL Rookie of the Year in 1996-97. Jaroslav is currently the skills coach for the Abbotsford Canucks.

CAREEF	R STATISTICS:		– – – Regular Season – – –					– – – – Playoffs – – – –						
Season	Team	League	GP	G	А	PTS	PIM		GP	G	A	PTS	PIM	
2018-19	Vancouver Giants	WHL	67	9	17	26	31		22	4	9	13	2	
2019-20	Vancouver Giants	WHL	18	5	5	10	12							
	Medicine Hat Tigers	WHL	34	13	15	28	20							
2020-21	Medicine Hat Tigers	WHL	20	12	10	22	6							
2021-22	Medicine Hat Tigers	WHL	24	13	17	30	22							
	Seattle Thunderbirds	WHL	33	22	24	46	38		24	11	17	28	10	
2022-23	Wilkes-Barre/Scranton F	Penguins AHL	1	0	0	0	0							
	Junior Totals		196	74	88	162	129		46	15	26	41	12	
	AHL Totals		1	0	0	0	0							
AHL CA	AREER MARKS:													
Last Goal: n/a PP Goals: 0 2-point games: 0 Longest Point Streak: 0														
Last Assist: n/a SH Goals: 0 3-point									L Shoo ⁻					
	Last Hat Trick: n/a OT Goals: 0				4-point games: 0 AHL debut: Oct. 17, 2022 at UT							UTC		
Hat Trick	s : 0	Pen. Shots : 0.0% ((0/0)	5-po	int ga	imes: (5	NH	L debu	t : n/a				

COREY ANDONOVSKI

6'1" 192 lbs. Mar. 26, 1999 (23) Uxbridge, ON

Shoots: Right Contract: NHL Undrafted

- ▼ Led Princeton in goals (10), assists (12), points (22), power-play goals (6) and shots (76) during his senior season, 2021-22.
- ▼ Awarded with Princeton's Hobey Baker Trophy as the Tigers' Most Outstanding Freshman (2018–19).
- ▼ Finalist for the 2017-18 BCHL Rookie of the Year, but lost to former St. Andrew's College teammate and Colorado Avalanche first-round pick (16th overall, 2019) Alex Newhook.

CAREER STATISTICS:				– – – Regular Season – – –					– – – – Playoffs – – – –						
Team	League	GP	G	А	PTS	PIM		GP	G	Â	PTS	PIM			
Princeton University	NCAA	23	5	4	9	18									
Princeton University	NCAA	26	6	13	19	46									
Princeton University	NCAA	31	10	12	22	34									
Wilkes-Barre/Scranton Pengui	ns AHL	5	0	0	0	2									
Wilkes-Barre/Scranton Pengui	ns AHL	3	0	0	0	2									
Collegiate Totals		80	21	29	50	98									
AHL Totals		8	0	0	0	4									
AREER MARKS:															
	Goals: 0		2-pd	oint ad	ames:	0	Lond	lest Pa	oint St	reak:	0				
				.			-								
Last Hat Trick: n/a OT Goals: 0				•								. SYR			
rs: 0 Pen	Shots : 0.0%	s (0/0)		•											
	Team Princeton University Princeton University Princeton University Wilkes-Barre/Scranton Pengui Wilkes-Barre/Scranton Pengui Collegiate Totals AHL Totals AREER MARKS: I: n/a PP G st: n/a SH G Trick: n/a OT G	TeamLeaguePrinceton UniversityNCAAPrinceton UniversityNCAAPrinceton UniversityNCAAWilkes-Barre/Scranton PenguinsAHLWilkes-Barre/Scranton PenguinsAHLCollegiate TotalsAHLCollegiate TotalsSHEER MARKS:L: n/aPP Goals: 0st: n/aSH Goals: 0Trick: n/aOT Goals: 0	TeamLeagueGPPrinceton UniversityNCAA23Princeton UniversityNCAA26Princeton UniversityNCAA31Wilkes-Barre/Scranton PenguinsAHL5Wilkes-Barre/Scranton PenguinsAHL3Collegiate Totals80AHL Totals8AREER MARKS:8I: n/aPP Goals: 0st: n/aSH Goals: 0Trick: n/aOT Goals: 0	TeamLeagueGPGPrinceton UniversityNCAA235Princeton UniversityNCAA266Princeton UniversityNCAA3110Wilkes-Barre/Scranton PenguinsAHL50Wilkes-Barre/Scranton PenguinsAHL30Collegiate Totals8021AHL Totals80	TeamLeagueGPGAPrinceton UniversityNCAA2354Princeton UniversityNCAA26613Princeton UniversityNCAA311012Wilkes-Barre/Scranton PenguinsAHL500Wilkes-Barre/Scranton PenguinsAHL300Collegiate Totals802129AHL Totals800AREER MARKS:803-point generation of the second sec	TeamLeagueGPGAPTSPrinceton UniversityNCAA23549Princeton UniversityNCAA2661319Princeton UniversityNCAA31101222Wilkes-Barre/Scranton PenguinsAHL5000Wilkes-Barre/Scranton PenguinsAHL3000Collegiate Totals80212950AHL Totals8000AREER MARKS:2-point games:3-point games:I: n/aPP Goals: 03-point games:st: n/aSH Goals: 04-point games:	TeamLeagueGPGAPTSPIMPrinceton UniversityNCAA2354918Princeton UniversityNCAA266131946Princeton UniversityNCAA3110122234Wilkes-Barre/Scranton PenguinsAHL50002Wilkes-Barre/Scranton PenguinsAHL30002Collegiate Totals8021295098AHL Totals80004AREER MARKS:80004AREER MARKS:803-point games:0I: n/aPP Goals:03-point games:0St: n/aOT Goals:04-point games:0	TeamLeagueGPGAPTSPIM Princeton UniversityNCAA2354918 Princeton UniversityNCAA266131946 Princeton UniversityNCAA3110122234 Wilkes-Barre/Scranton PenguinsAHL50002 Wilkes-Barre/Scranton PenguinsAHL30002 Collegiate Totals8021295098 AHL Totals80004 AREER MARKS:80004 I: n/aPP Goals: 02-point games: 0Longst: n/aSH Goals: 03-point games: 0AHLTrick: n/aOT Goals: 04-point games: 0AHL	TeamLeagueGPGAPTSPIMGPPrinceton UniversityNCAA2354918Princeton UniversityNCAA266131946Princeton UniversityNCAA3110122234Wilkes-Barre/Scranton PenguinsAHL50002Wilkes-Barre/Scranton PenguinsAHL30002Collegiate Totals8021295098AHL Totals80004AREER MARKS:2-point games:0Longest Point games:0AHL ShootI: n/aPP Goals:03-point games:0AHL ShootTrick: n/aOT Goals:04-point games:0AHL debut	TeamLeagueGPGAPTSPIMGPGPrinceton UniversityNCAA2354918Princeton UniversityNCAA266131946Princeton UniversityNCAA3110122234Wilkes-Barre/Scranton PenguinsAHL50002Wilkes-Barre/Scranton PenguinsAHL30002Collegiate Totals8021295098AHL Totals80004AREER MARKS:2-point games:0Longest Point StrI: n/aPP Goals:03-point games:0AHL Shootouts:Trick: n/aOT Goals:04-point games:0AHL debut:	TeamLeagueGPGAPTSPIMGPGAPrinceton UniversityNCAA2354918Princeton UniversityNCAA266131946Princeton UniversityNCAA3110122234Wilkes-Barre/Scranton PenguinsAHL50002Wilkes-Barre/Scranton PenguinsAHL30002Collegiate Totals8021295098AHL Totals80004AREER MARKS:2-point games:0Longest Point Streak:AHL Shootouts:0.0%Arick: n/aOT Goals:04-point games:0AHL debut:Mar. 18, 2	Team League GP G A PTS PIM GP G A PTS Princeton University NCAA 23 5 4 9 18 </td			

SAM POULIN LEFT WING 6'2" 213 lbs.

Feb. 25, 2001 (21) Blainville, QC Shoots: Left Contract: NHL 1st round (21st), 2019 by PIT

- ▼ Led W-B/Scranton rookies in goals (16), assists (21) and points (37) during the 2021-22 season.
- ▼ Scored the 2nd-most goals in the 2021 QMJHL Playoffs (11), trailing only Val-d'Or and Penguins teammate Nathan Légaré (14).
- ▼ Set Sherbrooke's franchise record for assists and points in a single game when he tallied 8 points (2G-6A) on Oct. 20, 2019 at Shawinigan.
- ▼ Led Sherbrooke with 29 goals, 47 assists and 76 points in 2018-19.
- ▼ Won gold with Canada at the 2018 Hlinka Gretzky Cup.
- ▼ Father, Patrick Poulin, was a first-round pick (9th overall) by the Hartford Whalers in 1991. Patrick appeared in 634 career NHL games with Hartford, Chicago Blackhawks, Tampa Bay Lightning and Montréal Canadiens from 1991-2002.

CAREER			- Regu	eason -		Playoffs						
Season	Team	League	GP	G	А	PTS	PIM	GP	G	A	PTS	PIM
2017-18	Sherbrooke Phoenix	QMJHL	55	16	29	45	42	11	5	1	6	6
2018-19	Sherbrooke Phoenix	QMJHL	67	29	47	76	46	10	8	6	14	4
2019-20	Sherbrooke Phoenix " ^{C"}	ФМЈНL	46	32	45	77	47					
2020-21	Sherbrooke Phoenix ^{"C"}	QMJHL	5	3	3	6	4					
	Val-d'Or Foreurs	ФМЈНL	19	8	17	25	10	15	11	8	19	12
2021-22	Wilkes-Barre/Scranton Penguins	ÁHL	72	16	21	37	51	6	3	1	4	6
2022-23	Wilkes-Barre/Scranton Penguins	AHL	3	1	0	1	2					
	AHL Totals		75	17	21	38	53	6	3	1	4	6

AHL CAREER MARKS:			
Last Goal: Oct. 15, 2022 vs. LV	PP Goals: 3	2-point games: 4	Longest Point Streak: 4
Last Assist: Apr. 24, 2022 at HFD	SH Goals: 0	3-point games: 1	AHL Shootouts : 0.0% (0/1)
Last Hat Trick: Mar. 12, 2022 vs. LAV	OT Goals: 0	4-point games: 0	AHL debut: Oct. 16, 2021 vs. LV
Hat Tricks: 1	Pen. Shots : 0.0% (0/0)	5-point games: 0	NHL debut: n/a

JAMIE DEVANE

6'5" 239 lbs. Feb. 20, 1991 (31) Mississauga, ON

LEFT WING

Shoots: Left Contract: AHL 3rd round (68th), 2009 by TOR

- ▼ Had the 3rd-most fights in the AHL (8) and tied for the most on home ice (6) during the 2017-18 season.
- ▼ Racked up a career high 33 penalty minutes on Mar. 8, 2014 vs. Lake Erie.
- ▼ His father immigrated from Ireland to the United States in the 1970's to work on a dairy farm for Cornell University.

CAREER STATISTICS: Regular Season									Pl	ayoff	s	-	
Season	Team	League	GP	G	А	PTS	PIM		GP	G	A	PTS	PIM
2008-09	Plymouth Whalers	OHL	64	5	12	17	92		11	0	0	0	17
2009-10	Plymouth Whalers	OHL	51	6	8	14	84		9	0	1	1	12
	Toronto Marlies	AHL	2	0	0	0	4						
2010-11	Plymouth Whalers	OHL	63	19	19	38	131		10	2	3	5	19
2011-12	Plymouth Whalers	OHL	59	23	22	45	104		13	2	1	3	19
2012-13	Toronto Marlies	AHL	22	2	3	5	41						
	San Francisco Bulls	ECHL	12	1	0	1	45						
2013-14	Toronto Maple Leafs	NHL	2	0	0	0	0						
	Toronto Marlies	AHL	55	4	4	8	146		2	0	0	0	2
2014-15	Toronto Marlies	AHL	39	0	2	2	62						
2015-16	Milwaukee Admirals	AHL	62	6	5	11	82		3	0	0	0	2
2016-17	Stockton Heat	AHL	43	4	9	13	77		5	1	1	2	4
2017-18	Ontario Reign	AHL	54	2	3	5	96						
2018-19	Ontario Reign	AHL	27	2	1	3	79						
2019-20	Wilkes-Barre/Scranton Penguins		36	4	4	8	80						
2020-21	San Diego Gulls	AHL	26	1	0	1	44		3	0	0	0	0
2021-22	Wilkes-Barre/Scranton Penguins		27	3	1	4	35		4	0	0	0	7
2022-23	Wilkes-Barre/Scranton Penguins	AHL											
	AHL Totals		393	28	33	61	747		17	1	1	2	15
	NHL Totals		2	0	0	0	0						
	Pro Totals		407	29	33	62	792		17	1	1	2	15
AHL CA	AHL CAREER MARKS:												
Last Goa	: Apr. 2, 2022 vs. BRI PP God	als: 1		2-ро	int ga	mes: 3	3 L o	ong	est Poi	nt Stro	eak: 🤇	3	
	it: Apr. 2, 2022 vs. BRI SH Go	als: 0				mes: (ΗĽ	Shoota	outs: ().0% (0/0)	
	Trick: n/a OT Go	als: 0		4-po	int ga	mes: () A	HL	debut:	Apr.	10, 20	10 vs.	HAM
Hat Trick	s: 0 Pen. Sh	ots: 0.0%	(0/0)	5-ро	int ga	mes: () N I	HL	debut:	Oct.	5, 201	3 vs. C	TT

CENTERMAN 6'0" 185 lbs.

May 18, 1992 (30) Aurora, ON Shoots: Left Contract: AHL Undrafted

- ▼ Topped Cleveland with 6 game-winning goals in 2021-22, while also producing the 2nd-most goals (15), 3rd-most assists (21) and 3rd-most points (36) on the team.
- ▼ Placed 2nd on Rockford with career-best 23 goals in 2017-18 and also led the team with 3 shorthanded goals and a +24 rating.
- ▼ Named All-Ivy League First Team in 2012-13 after leading the Big Green in goals (12), assists (20) and points (32).
- ▼ Led Dartmouth in points at the end of his freshman and sophomore seasons.

TYLER SIKURA

▼ Brother, Dylan, currently plays for the Rockford IceHogs.

CAREER		- Reg	ular Se	eason -			P	ayoff	s	-		
Season	Team	League	GP	G	А	PTS	PIM	GP	G	A	PTS	PIM
2011-12	Dartmouth College	NCAA	33	11	14	25	12					
2012-13	Dartmouth College	NCAA	34	12	20	32	25					
2013-14	Dartmouth College ^{"C"}	NCAA	25	3	8	11	8					
2014-15	Dartmouth College " ^{C"}	NCAA	33	10	14	24	16					
	Springfield Falcons	AHL	2	0	0	0	0					
2015-16	Portland Pirates	AHL	4	0	0	0	0					
	Toledo Walleye	ECHL	68	16	32	48	30	7	0	1	1	4
2016-17	Iowa Wild	AHL	16	0	0	0	0					
	Toledo Walleye	ECHL	39	13	16	29	8					
	Manchester Monarchs	ECHL	8	1	4	5	2	19	5	6	11	10
2017-18	Rockford IceHogs	AHL	74	23	16	39	18	13	5	1	6	2
2018-19	Rockford IceHogs	AHL	50	7	12	19	20					
2019-20	Rockford IceHogs	AHL	63	14	20	34	22					
2020-21	Cleveland Monsters	AHL	29	11	10	21	10					
2021-22	Cleveland Monsters	AHL	75	15	21	36	45					
2022-23	Wilkes-Barre/Scranton Penguins	AHL	3	0	0	0	0					
	AHL Totals		316	70	79	149	115	13	5	1	6	2
	Pro Totals		431	100	131	231	155	39	10	8	18	16

AHL CAREER MARKS:			
Last Goal: Apr. 27, 2022 at LV	PP Goals: 15	2-point games: 20	Longest Point Streak: 7
Last Assist: Apr. 30, 2022 vs. GR	SH Goals: 6	3-point games: 1	AHL Shootouts : 0.0% (0/5)
Last Hat Trick: n/a	OT Goals: 2	4-point games: 0	AHL debut: Mar. 20, 2015 vs. BRI
Hat Tricks: 0	Pen. Shots : 0.0% (0/0)	5-point games: 0	NHL debut: n/a



Montréal, QC

Shoots: Right Contract: NHL 3rd round (74th), 2019 by PIT

- ▼ Became the first player in Wilkes-Barre/Scranton history to score his first AHL goal in overtime on Oct. 30, 2021 at Springfield.
- ▼ Led the 2021 QMJHL Playoffs with 14 goals.
- ▼ Topped Baie-Comeau in goals, power-play goals and power-play points in both the 2018-19 and 2019-20 seasons.
- ▼ During the 2019-20 season, he ranked 1st on the Drakkar in goals (35), assists (36), points (71), power-play goals (14), power-play points (26) and game-winning goals (6).
- ▼ Led the entire QMJHL in shots on goal in 2019-20. His 351 shots were more than twice as many as anyone else on his team.
- ▼ Posted the 2nd-most power-play goals in the QMJHL during the 2019-20 season (14), trailing Penguins organization teammate Félix Robert.

CAREEF	R STATISTICS:		– – – Regular Season – – –							Playoffs						
Season	Team	League	GP	G	А	PTS	PIM		GP	G	A	PTS	PIM			
2017-18	Baie-Comeau Drakkar	QMJHL	62	10	19	29	43		5	0	1	1	2			
2018-19	Baie-Comeau Drakkar	QMJHL	68	45	42	87	52		7	3	1	4	6			
2019-20	Baie-Comeau Drakkar ^{"C"}	ФМЈНL	61	35	36	71	75									
2020-21	Baie-Comeau Drakkar ^{"C"}	ФМЈНL	14	5	9	14	10									
	Val-d'Or Foreurs	ФМЈНL	19	11	13	24	21		15	14	4	18	12			
2021-22	Wilkes-Barre/Scranton Penguins	ÁHL	57	7	9	16	30		2	1	1	2	2			
2022-23	Wilkes-Barre/Scranton Penguins	AHL	3	1	0	1	0									
	AHL Totals		60	8	9	17	30		2	1	1	2	2			
	AREER MARKS:			•		_		_			. .					
	I: Oct. 21, 2022 vs. LAV PP Goa				•	mes:			ngest -IL Sho				、 、			


Last Assist: Apr. 1, 2022 at LV	SH Goals: 0	3-point games : 0	AHL Shootouts : 0.0% (0/0)
Last Hat Trick: n/a	OT Goals: 1	4-point games: 0	AHL debut: Oct. 16, 2021 vs. LV
Hat Tricks: 0	Pen. Shots : 0.0% (0/0)	5-point games: 0	NHL debut: n/a

KYLE OLSON RIGHT WING 5'11" 180 lbs.

Mar. 22, 1999 (23) Calgary, AB Shoots: Right Contract: AHL 4th round (122nd), 2017 by ANA

- ▼ Led the Tri-City Americans with 49 assists and ranked 2nd on the team with 70 points in 2018-19.
- ▼ Led Tri-City with a 54.3% faceoff percentage in 2017-18.
- ▼ Led Tri-City with a +25 rating in 2016-17.
- ▼ Recorded three "Gordie Howe hat tricks" during his WHL career, including a 2-goal, 2-assist outing with a fight on Feb. 12, 2020 vs. Regina.

CAREER	R STATISTICS:		- Regi	ılar Se	eason -			Playoffs								
Season	Team	League	GP	G	А	PTS	PIM		GP	G	Â	PTS	PIM			
2015-16	Tri-City Americans	WHL	19	3	7	10	20									
2016-17	Tri-City Americans	WHL	72	20	37	57	52		4	1	0	1	4			
2017-18	Tri-City Americans	WHL	36	4	14	18	35		10	2	4	6	2			
2018-19	Tri-City Americans	WHL	62	21	49	70	112		5	1	2	3	13			
2019-20	Tri-City Americans ^{"C"}	WHL	16	5	9	14	38									
	Calgary Hitmen	WHL	14	8	10	18	36									
2020-21	Wilkes-Barre/Scranton Peng	juins AHL	23	2	4	6	15									
2021-22	Wilkes-Barre/Scranton Peng		71	12	9	21	68		6	0	0	0	6			
2022-23	Wilkes-Barre/Scranton Peng	juins AHL	3	0	0	0	8									
	AHL Totals		97	14	13	27	91		6	0	0	0	6			
AHL CA	AREER MARKS:															
Last Goa	I: Apr. 22, 2022 at PRO PP	Goals: 0		2-р	oint g	ames:	2	Lor	ngest P	oint S	treak	: 4				
Last Assis	it : Mar. 30, 2022 vs. HFD SH	3-point games: 1 AHL Shootouts: 0							0.0%	6 (0/0)						
	Last Hat Trick: n/a OT Goals: 0				4-point games: 0 A						AHL debut: Feb. 8, 2021 vs. BNG					
Hat Trick	s: 0 Pe	n. Shots : 0.0%	(0/0)	5-p	oint g	ames:	0	NH	IL debu	ut: n/a	R					



Lloydminster, AB

Shoots: Left Contract: NHL 1st round (17th), 2018 by NJ

- ▼ Topped all rookie defensemen in the NHL with 21 assists and 23 points en route to being named to the 2020-21 NHL All-Rookie Team.
- ▼ Scored in his NHL debut on Jan. 14, 2021 against Tuukka Rask. Proceeded to start his NHL career on a 5-game point streak (1G-5A).
- ▼ Named 2018-19 CHL Defenseman of the Year after tying for the most assists among all CHL blueliners with 62.
- ▼ Won WHL Top Defenseman twice (2018-19; 2019-20) and WHL Scholastic Player of the Year once (2017-18).
- ▼ Captured gold for Team Canada at both the 2018 Hlinka Memorial Cup as well as the 2020 World Juniors.

CAREEF	CAREER STATISTICS:					eason ·		– – – – Playoffs – – – –					
Season	Team	League	GP	G	Α	PTS	PIM	GP	G	A	PTS	PIM	
2015-16	Spokane Chiefs	WHL	2	0	2	2	0						
2016-17	Spokane Chiefs	WHL	66	5	27	32	22						
2017-18	Spokane Chiefs	WHL	69	14	59	73	30	7	2	5	7	2	
2018-19	Spokane Chiefs ^{"C"}	WHL	57	7	62	69	33						
2019-20	Spokane Chiefs ^{"C"}	WHL	46	19	40	59	42	15	1	8	9	6	
2020-21	New Jersey Devils	NHL	48	2	21	23	22						
2020-21	New Jersey Devils	NHL	66	5	15	20	22						
2022-23	Wilkes-Barre/Scranton Penguins	AHL	3	1	2	3	2						
	AHL Totals		3	1	2	3	2						
	NHL Totals		114	7	36	43	44						
	Pro Totals		117	8	38	47	46						
AHLCA	AREER MARKS:												
	I: Oct. 17, 2022 at UTC PP Goa	ls : 1			· · · ·	mes: (ngest P					

	FF Gouls.	z-point games . 0	Longest Form Streak. 5
Last Assist: Oct. 21, 2022 vs. LAV	SH Goals: 0	3-point games: 0	AHL Shootouts : 0.0% (0/0)
Last Hat Trick: n/a	OT Goals: 0	4-point games: 0	AHL debut: Oct. 15, 2022 vs. LV
Hat Tricks: 0	Pen. Shots : 0.0% (0/0)	5-point games: 0	NHL debut: Jan. 14, 2021 vs. BOS



▼ Acquired by Pittsburgh along with a 2020 second-round draft pick from Ottawa in exchange for Matt Murray on Oct. 7, 2020.


Shoots: Left

Contract: NHL

- ▼ Scored the 2nd-most goals on the London Knights (30) in 2019-20.
- ▼ Captured a silver medal with the United States at the 2018 IIHF U18 World Juniors.
- ▼ Father, John Gruden, is former NHL player and current NHL assistant coach with the New York Islanders. As a pro, Gruden played 93 NHL games as a defenseman for the Boston Bruins and Ottawa Senators. He was also an AHL All-Star in 2001-02 with the Grand Rapids Griffins.

CAREEF	R STATISTICS:				Playoffs								
Season	Team	League	GP	G	А	PTS	PIM		GP	G	A	PTS	PIM
2018-19	Miami University	NCAA	38	3	12	15	12						
2019-20	London Knights	OHL	59	30	36	66	23						
2020-21	Wilkes-Barre/Scranton Penguins	AHL	32	6	8	14	13						
2021-22	Wilkes-Barre/Scranton Penguins	AHL	75	10	17	27	78		5	1	2	3	6
2022-23	Wilkes-Barre/Scranton Penguins	AHL	1	0	0	0	0						
	AHL Totals		108	16	25	41	91		5	1	2	3	6
	AREER MARKS:												
Last Goa	II: Apr. 6, 2022 vs. LV (2) PP Go	als: 1		2-pc	oint go	ames:	7	Lor	ngest P	oint S	treak	: 3	

		2	
Last Goal: Apr. 6, 2022 vs. LV (2)	PP Goals: 1	2-point games: 7	Longest Point Streak: 3
Last Assist: Apr. 22, 2022 at PRO	SH Goals: 1	3-point games: 1	AHL Shootouts : 0.0% (0/0)
Last Hat Trick: n/a	OT Goals : 0	4-point games: 0	AHL debut: Feb. 8, 2021 vs. BNG
Hat Tricks: 0	Pen. Shots : 0.0% (0/1)	5-point games: 0	NHL debut: n/a



Blainville, QC

Shoots: Left Contract: AHL 5th round (133rd), 2018 by MTL

- ▼ Unleashed a 6-point game (3G-3A) for the Wheeling Nailers in a 7-2 win on Dec. 15, 2021 at Norfolk.
- ▼ Placed 2^{nd} on Chicoutimi with 52 points in 2019-20.
- ▼ Went 4-for-5 (80.0%) on shootout attempts during the 2018-19 season, good for 2nd in the entire QMJHL (min. 3 attempts).
- ▼ Chicoutimi's representative for the inaugural Memorial eCup tournament in 2020.

Pen. Shots: 0.0% (0/0)

CAREER	R STATISTICS:		Regular Season						– – – – Playoffs – – – –						
Season	Team	League	GP	G	А	PTS	PIM		GP	G	А	PTS	PIM		
2016-17	Chicoutimi Saguenéens	QMJHL	41	2	7	9	14		17	1	3	4	4		
2017-18	Chicoutimi Saguenéens	QMJHL	54	16	16	32	45		6	1	4	5	4		
2018-19	Chicoutimi Saguenéens	QMJHL	64	16	27	43	32		4	0	3	3	6		
2019-20	Chicoutimi Saguenéens	QMJHL	44	19	33	52	30								
2020-21	Chicoutimi Saguenéens ^{"c"}	QMJHL	29	9	19	28	24		9	3	4	7	20		
2021-22	Wilkes-Barre/Scranton Penguins	AHL	19	1	5	6	6		4	0	1	1	0		
	Wheeling Nailers	ECHL	31	13	30	43	38		7	1	5	6	2		
2022-23	Wilkes-Barre/Scranton Penguins	AHL	2	0	1	1	2								
	Junior Totals		232	62	102	164	145		36	5	14	19	34		
	AHL Totals		21	1	6	7	8		4	0	1	1	0		
	Pro Totals		52	14	36	50	46		11	1	6	67	2		
	AREER MARKS:														
Last Goal: Oct. 29, 2021 at HFD PP Goals: 0 2-point games: 1 Longest Point Streak: 2															
	st: Oct. 21, 2022 vs. LAV SH God				mes: (HL Sho)			
	Trick: n/a OT Goo				•	mes:			HL deb						

5-point games: 0

NHL debut: n/a

NOTES:


Hat Tricks: 0



June 4, 1999 (23) Kuopio, FIN Shoots: Right Contract: NHL 7th round (203rd), 2019 by PIT

- ▼ Tied for HPK's team lead in goals in 2019-20 (17) and then topped the club outright with 21 tallies in 2020-21.
- ▼ Led all U21 players in the Liiga with 17 goals during the 2019-20 season.
- ▼ Won the 2019 Liiga Championship with HPK Hämeenlinna, alongside Penguins organization teammate Niclas Almari.
- ▼ Captured gold with Finland at the 2019 World Junior Championship.
- ▼ Seized silver with Finland at the 2021 IIHF World Championships.

CAREER	R STATISTICS:		Regular Season						– – – – Playoffs – – – –					
Season	Team	League	GP	G	А	PTS	PIM	0	θP	G	Â	PTS	PIM	
2018-19	HPK Hämeenlinna	Liiga	47	10	3	13	14		16	2	3	5	4	
2019-20	HPK Hämeenlinna	Liiga	54	17	23	40	22							
2020-21	HPK Hämeenlinna	Liiga	51	21	20	41	14							
2021-22	Pittsburgh Penguins	NHL	1	0	1	1	0							
	Wilkes-Barre/Scranton Penguins	AHL	73	20	22	42	14		6	0	3	3	0	
2022-23	Wilkes-Barre/Scranton Penguins	AHL	3	0	1	1	0							
	AHL Totals		76	20	23	43	14		6	0	3	3	0	
	NHL Totals		1	0	1	1	0							
	Pro Totals		229	68	70	138	64		22	2	6	8	4	
AHL CAREER MARKS:Last Goal:Apr. 16, 2022 vs. BRI Last Assist:PP Goals:62-point games:7Last Assist:Oct. 15, 2022 vs. LV SH Goals:PP Goals:63-point games:3Last Hat Trick:n/aOT Goals:24-point games:0Hat Tricks:0Pen. Shots:0.0% (0/0)5-point games:0NHL debut:Mar. 11, 2022 vs. VGK														
Hat Irick	(0/0)	5-pc	oint go	imes:	N	HL de	ebut	: Mar	. II, Z	022 vs.	VGK			



Shoots: Left Contract: NHL Undrafted

- ▼ Led all Western Michigan freshmen with 5 goals, 11 points and 4 power-play goals in 2020-21.
- ▼ Named to the NCHC Academic All-Conference Team in both of his seasons with the Broncos.
- ▼ Born in Salford, England when his father, Jason Glover, was briefly playing for the Manchester Storm of the British Ice Hockey Superleague.

CAREEF	CAREER STATISTICS:			- Regu	ılar Se	Playoffs							
Season	Team	League	GP	G	А	PTS	PIM		GP	G	A	PTS	PIM
2020-21	Western Michigan University	NCAA	24	5	6	11	10						
2021-22	Western Michigan University	NCAA	39	8	13	21	48						
	Wilkes-Barre/Scranton Penguins	AHL	2	0	0	0	0						
2022-23	Wilkes-Barre/Scranton Penguins	AHL											
	Collegiate Totals		63	13	19	32	58						
	AHL Totals		2	0	0	0	0						

AHL CAREER MARKS:			
Last Goal: n/a	PP Goals: 0	2-point games: 0	Longest Point Streak: 0
Last Assist: n/a	SH Goals: 0	3-point games: 0	AHL Shootouts : 0.0% (0/0)
Last Hat Trick: n/a	OT Goals: 0	4-point games: 0	AHL debut: Apr. 29, 2022 at SYR
Hat Tricks: 0	Pen. Shots : 0.0% (0/0)	5-point games : 0	NHL debut: n/a

FILIP HÅLLANDER LEFT WING 6'1" 190 lbs. June 29, 2000 (22)

Timrå, SWE

Shoots: Left Contract: NHL 2nd round (58th), 2018 by PIT

- ▼ Traded by Pittsburgh to Toronto along with David Warsofsky and a 2020 1st round pick in exchange for Kasperi Kapanen on Aug. 8, 2020. Subsequently reacquired by Pittsburgh from Toronto along with a 2023 7th round pick in exchange for Jared McCann on July 17, 2021.
- ▼ His career-best 13 goals tied for 2nd-most on Luleå HF in 2020-21. His 9 even-strength goals topped the team, as well.
- ▼ Helped Timrå capture the Allsvenskan title and earn SHL promotion in 2018.
- ▼ Tied for the most assists (11) and recorded the 2nd-most points (20) among U18 players in the Allsvenskan during the 2017-18 season.

CAREER STATISTICS:				- Regu	ılar Se	ason -		– – – – Playoffs – – – –						
Season	Team	League	GP	G	А	PTS	PIM		GP	G	A	PTS	PIM	
2016-17	Timrå IK	Allsvenskan	8	0	0	0	0							
2017-18	Timrå IK	Allsvenskan	40	9	11	20	4							
2018-19	Timrå IK	SHL	45	7	14	21	4							
2019-20	Luleå HF	SHL	27	5	9	14	2							
2020-21	Luleå HF	SHL	51	13	11	24	12		7	2	1	3	4	
2021-22	Pittsburgh Penguins	NHL	1	0	0	0	0							
	Wilkes-Barre/Scranton Penguins	AHL	61	14	14	28	22		6	1	3	4	0	
2022-23	Wilkes-Barre/Scranton Penguins	AHL	3	0	0	0	2							
	AHL Totals		64	14	14	28	24		6	1	3	4	0	
	NHL Totals		1	0	0	0	0							
	Pro Totals		236	48	59	107	46		13	3	4	7	4	

AHL CAREER MARKS:			
Last Goal: Apr. 24, 2022 at HFD (2)	PP Goals: 2	2-point games : 2	Longest Point Streak: 4
Last Assist: Apr. 6, 2022 vs. LV	SH Goals: 1	3-point games: 1	AHL Shootouts : 0.0% (0/0)
Last Hat Trick: Feb. 26, 2022 at BRI	OT Goals: 1	4-point games: 0	AHL debut: Oct. 16, 2021 vs. LV
Hat Tricks: 1	Pen. Shots : 0.0% (0/0)	5-point games : 0	NHL debut: Apr. 7, 2022 at NYR


STARK FRIEDMAN DEFENSEMAN 5'11" 185 lbs.

Dec. 25, 1995 (26) Toronto, ON Shoots: Right Contract: NHL 3rd round (86th), 2014 by PHI

- ▼ Both of his career NHL goals and his first 3 points as a Pittsburgh Penguin came against his former team, the Philadelphia Flyers.
- ▼ Recorded collegiate career bests with 18 assists and 26 points to lead all Bowling Green defenders in 2016-17.
- ▼ Selected as 2016 First Team All-WCHA by racking up the most goals (6) and tying for the most points (23) by conference D-men.
- ▼ Named to the 2015 WCHA All-Rookie Team after tying for the most assists (17) and points (19) by freshmen defensemen in the conference and tying for the Falcons' overall team lead in assists.
- ▼ Led Bowling Green in blocked shots during both his freshman (63) and sophomore (73) seasons.

CAREEF	R STATISTICS:			- Regu	ılar Se	eason -			P	layoff	s	-
Season	Team	League	GP	G	А	PTS	PIM	GP	G	A	PTS	PIM
2014-15	Bowling Green State University	NCAA	39	2	17	19	75					
2015-16	Bowling Green State University	NCAA	42	6	17	23	40					
2016-17	Bowling Green State University	NCAA	40	8	18	26	28					
	Lehigh Valley Phantoms	AHL	1	0	1	1	0					
2017-18	Lehigh Valley Phantoms	AHL	65	2	14	16	18	13	2	0	2	8
2018-19	Philadelphia Flyers	NHL	1	0	1	1	0					
	Lehigh Valley Phantoms	AHL	75	5	21	26	68					
2019-20	Philadelphia Flyers	NHL	6	0	1	1	2					
	Lehigh Valley Phantoms	AHL	45	3	15	18	30					
2020-21	Philadelphia Flyers	NHL	4	0	0	0	4					
	Pittsburgh Penguins	NHL	5	2	1	3	5					
2021-22	Pittsburgh Penguins	NHL	26	1	4	5	23	6	1	0	1	0
	Wilkes-Barre/Scranton Penguins	AHL	2	0	0	0	2					
2022-23	Wilkes-Barre/Scranton Penguins	AHL	3	0	0	0	0					
	AHL Totals		191	10	51	61	118	13	2	0	2	8
	NHL Totals		52	3	6	9	26	6	1	0	1	0
	Pro Totals		243	13	57	70	152	19	3	0	3	8
AHL CA	AREER MARKS:											

Last Goal: Feb. 7, 2020 vs. SPR	PP Goals: 2	2-point games: 6	Longest Point Streak: 3
Last Assist: Mar. 7, 2020 at BNG	SH Goals: 1	3-point games: 0	AHL Shootouts : 0.0% (0/0)
Last Hat Trick: n/a	OT Goals: 2	4-point games: 0	AHL debut: Oct. 7, 2017 vs. HER
Hat Tricks: 0	Pen. Shots : 0.0% (0/0)	5-point games: 0	NHL debut: Apr. 6, 2019 vs. CAR



Grand Forks, ND

Shoots: Left Contract: AHL Undrafted

- ▼ Led Wilkes-Barre/Scranton with a +16 rating his rookie year, plus he topped all the team's rookies with 17 assists in 2019-20.
- ▼ Scored in his pro debut, Apr. 7, 2019 at Lehigh Valley.
- ▼ Named to the All-NCHC Academic Team in all four of his seasons at St. Cloud State University.
- ▼ Led St. Cloud State with a +20 rating in 2017-18, the same year he set collegiate career-highs in goals (5), assists (12) and points (17).
- ▼ Played two NAHL seasons with the Minot Minotauros, where he set franchise records for most goals by a defenseman (20).
- ▼ Earned North Dakota's Mr. Hockey Award and served as Red River High School captain while powering the team to a state title in 2013.

CAREEF	R STATISTICS:			- Regu	ılar Se	eason -				P	layoff	s	-
Season	Team	League	GP	G	А	PTS	PIM		GP	G	А	PTS	PIM
2015-16	St. Cloud State University	NCAA	38	0	10	10	18						
2016-17	St. Cloud State University	NCAA	30	4	6	10	10						
2017-18	St. Cloud State University	NCAA	40	5	12	17	15						
2018-19	St. Cloud State University	NCAA	39	1	8	9	50						
	Wilkes-Barre/Scranton Pengui	ns AHL	3	1	1	2	0						
2019-20	Wilkes-Barre/Scranton Pengui	ns AHL	59	0	17	17	10						
2020-21	Wilkes-Barre/Scranton Pengui	ns AHL	32	3	6	9	23						
2021-22	Minnesota Wild	NHL	1	0	0	0	2						
	Iowa Wild	AHL	56	2	7	9	23						
2022-23	Wilkes-Barre/Scranton Pengui	ns AHL	3	0	0	0	0						
	AHL Totals		153	6	31	37	58						
	NHL Totals		1	0	0	0	2						
	Pro Totals		154	6	31	37	60						
	AREER MARKS:												
		oals: 1		2-n	oint a	ames:	4	l on	gest Po	oint St	reak [.]	5	
		Boals: 1				ames:			L Shoot				
		Soals: 0				ames:			L debu				IV
Hat Trick		Shots : 0.0%	(0/0)			ames:			L debu				
		0.070					-					u	

XAVIER OUELLET DEFENSEMAN

> 6'0" 200 lbs. July 29, 1993 (29) Terrebonne, ΦC

Shoots: Left Contract: NHL 2nd round (48th), 2011 by DET

- ▼ Led all Laval defensemen in points at the end of the 2018-19, 2019-20 and 2021-22 seasons.
- ▼ Two-time participant in the AHL All-Star Classic, representing Grand Rapids at the event in 2015 and 2016.
- ▼ Named to the QMJHL First All-Star Team in both the 2011-12 and 2012-13 seasons.
- ▼ Led all QMJHL D-men with 7 goals in the 2013 playoffs, while his 16 points ranked 2nd among blueliners.
- ▼ Recorded the 2nd-most goals (21) and power-play assists (22) as well as the 3rd-most points (60) by QMJHL defensemen during the 2011-12 season.
- ▼ Still owns Montréal Juniors/Blainville-Boisbriand franchise records for career points by a defenseman (160) and single-season points by a blueliner (60, 2011-12).
- ▼ Carved a spot on the 2009-10 QMJHL All-Rookie Team.
- ▼ Won gold with Canada at the 2011 Hlinka Memorial Cup.

CAREEF	R STATISTICS:			- Regi	ular Se	eason -				P	layoff	s	-
Season	Team	League	GP	G	А	PTS	PIM		GP	G	Â	PTS	PIM
2009-10	Montréal Juniors	QMJHL	43	2	14	16	22		7	0	3	3	12
2010-11	Montréal Juniors	ØMJHL	67	8	35	43	44		10	0	8	8	6
2011-12	Blainville-Boisbriand Armada "C"	ØMJHL	63	21	39	60	67		11	3	7	10	14
2012-13	Blainville-Boisbriand Armada "C"	ФМЈНL	50	10	31	41	44		15	7	9	16	22
2013-14	Detroit Red Wings	NHL	4	0	0	0	2		1	0	0	0	0
	Grand Rapids Griffins	AHL	70	4	13	17	22		8	0	0	0	4
2014-15	Detroit Red Wings	NHL	21	2	1	3	2						
	Grand Rapids Griffins	AHL	52	1	15	16	24		16	1	5	6	8
2015-16	Detroit Red Wings	NHL	5	0	1	1	2						
	Grand Rapids Griffins	AHL	61	4	25	29	66		9	2	2	4	6
2016-17	Detroit Red Wings	NHL	66	3	8	12	51						
2017-18	Detroit Red Wings	NHL	45	0	7	7	6						
2018-19	Montréal Canadiens	NHL	19	0	3	3	13						
	Laval Rocket ^{"C"}	AHL	47	7	21	28	20						
2019-20	Montréal Canadiens	NHL	12	0	2	2	4		10	0	1	1	14
	Laval Rocket ^{"C"}	AHL	39	9	15	24	13						
2020-21	Montréal Canadiens	NHL	6	0	0	0	2						
	Laval Rocket ^{"C"}	AHL	19	3	1	4	11						
2021-22	Laval Rocket ^{"C"}	AHL	61	8	33	41	47		15	1	8	9	10
2022-23	Wilkes-Barre/Scranton Penguins	AHL	3	0	1	1	0						
	AHL Totals		352	36	124	160	203		48	4	15	19	28
	NHL Totals		178	5	23	28	82		11	0	1	1	14
	Pro Totals		530	41	147	188	285		59	4	16	20	32
	AREER MARKS:			0			10					_	
	I: Apr. 27, 2022 vs. TOR PP God					ames:			ngest P				
	st: Oct. 15, 2022 vs. LV SH God					ames:			HL Shoc				
	Trick: n/a OT Go					ames:			HL debu				
Hat Trick	s: 0 Pen. Sh	ots: 0.0% (0/0)	5-p	oint go	ames:	0	N	HL debu	ut: Oc	st. 21,	2013 vs	s. SJ

GAME-BY-GAME RESULTS

Day	Date	Opp.	Result	Record	Score	Shots	PP	РК	Goals	* = Game-Winning Goal
Saturday	Oct. 15	LV	OTL	0-0-1-0	2-3	40-22	1/5	2/3	Nylander (1), Poulin (1)	
Monday	Oct. 17	@UTC	SUSPENDED		1-2*	20-14	1/2	2/2	Smith (1)	
Friday	Oct. 21	LAV	W	1-0-1-0	2-1	23-27	1/3	2/3	Nylander (2), Légaré (1)*	
Saturday	Oct. 22	@HFD								
Sunday	Oct. 23	@PRO								
Wednesday	Oct. 26	CLE								
Friday	Oct. 28	@LV								
Saturday	Oct. 29	@HER								
Saturday	Nov. 5	HER								
Sunday	Nov. 6	@HER								
Friday	Nov. 11	HFD								
Saturday	Nov. 12	SPR								
Friday	Nov. 18	HER								
Saturday	Nov. 19	@BRI								
Monday	Nov. 21	@CLT								
Wednesday	Nov. 23	@CLT								
Friday	Nov. 25	LV								
Saturday	Nov. 26	@SPR								
Tuesday	Nov. 29	@HER								
Saturday	Dec. 3	BRI								
Sunday	Dec. 4	@HER								
Friday	Dec. 9	CLE								
Friday	Dec. 16	HER								
Saturday Tuesday	Dec. 17 Dec. 20	HER @TOR								
Wednesday	Dec. 20 Dec. 21	@BEL								
Friday	Dec. 21 Dec. 23	@LAV								
Tuesday	Dec. 27	HER								
Friday	Dec. 27 Dec. 30	PRO								
Saturday	Dec. 30	@LV								
Wednesday	Jan. 4	CLT								
Friday	Jan. 6	CLT								
Saturday	Jan. 7	HFD								
Wednesday	Jan. 11	@HER								
Saturday	Jan. 14	@CLT								
Sunday	Jan. 15	@CLT								
Wednesday	Jan. 18	SYR								
Friday	Jan. 20	LV								
Saturday	Jan. 21	@BRI								
Wednesday	Jan. 25	@ROC								
Friday	Jan. 27	@LV								
Saturday	Jan. 28	BRI								
Wednesday	Feb. 1	SPR								
Friday	Feb. 3	@SPR								
Saturday	Feb. 4	@HFD								
Friday	Feb. 10	@PRO								
Saturday	Feb. 11	PRO								
Wednesday	Feb. 15	HER								
Saturday	Feb. 18	@LV								
Sunday	Feb. 19	BRI								
Wednesday	Feb. 22	LV								
Friday	Feb. 23	@SYR								
Saturday	Feb. 25	BEL								
Wednesday	Mar. 1	@HER								
Saturday	Mar. 4	@CLE*								
Sunday	Mar. 5	@CLE								
Wednesday	Mar. 8 Mar. 10	TOR								
Friday	Mar. 10	LV								
Saturday Friday	Mar. 11 Mar. 17	UTC								
	Mar. 17	ROC								
Saturday Sunday	Mar. 18 Mar. 19	@SYR @LV								
Saturday	Mar. 19 Mar. 25	LV								
Sunday	Mar. 26	HFD								
Wednesday	Mar. 26 Mar. 29	PRO								
Friday	Mar. 31	@LV								
Saturday	Apr. 1	SYR								
Wednesday	Apr. 5	CLT								
Friday	Apr. 7	@PRO								
	·	er nu								
Saturday	Apr. 8	@RRI								
Saturday Friday	Apr. 8 Apr. 14	@BRI @HFD								

MISCELLANEOUS SEASON STATISTICS

	-0-1-0 -0-0-0				BS Outshoots	• •		·0-1-0 ·0-0-0			•	ore First: Score First:)-0-0)-1-0				
nouu. o	000				ots are Tied:			0-0-0		01	oponento		00					
WBS Score WBS Score WBS Score	es 2 Goals	:	0-0-0- 1-0-1- 0-0-0-	-0 O I	pp Scores 0-1 pp Scores 2 G pp Scores 3 G	oals:	1-0-0-0 0-0-0-0 0-0-1-0)		Op	•	ead After 1 st : .eads After 1 ^s st :	st : (1-0-0-(0-0-1-(0-0-0-(D			
WBS Score WBS Score WBS Score	es 5 Goals	:	0-0-0- 0-0-0- 0-0-0-	-0 O I	pp Scores 4 G pp Scores 5 G pp Scores 6+ (oals:	0-0-0-0 0-0-0-0 0-0-0-0)		Op	•	ead After 2 nd : .eads After 2 ⁿ	nd: (1-0-0-(0-0-1-(0-0-0-(D			
In 1-goal g In 2-goal g 3 or more	ames:		1-0-1 0-0 0-0		n Overtime: n Shootouts:	0-1 0-0	w	/BS does	es PPG: s not sco s not allo	-	'G : 0-0	D-1-0 D-0-0 D-0-0	WBS	S Score	vs PPG: es SHG: vs SHG	0-0-	0-0	
Goals by Penguins Opponen	:		1 2 3	2 3 2 1 1 1	0	SO 0 0	Į.	Total (n 5	io SO)	Go 1.9 2.2		ame						
Shots by Penguins			1 33	2 3 33 15	-	SO 0		Total (n 83	o SO)		i ots per G .67	ame						
Opponen	its:		24	21 16	5 2	0	(53		24	.04							
Power Pl	lay	G	Att		Shortha		PK	Att	%		Shootou		Att	%			Att	%
Overall: Home:		3 2	10 8	30.0 25.0	Overall: Home:		6 4	8 6	75.0 66.7		Overall: Home:	0 0	0 0	ro D؛ ro D؛		0 0	0 0	ero Divi Pro Divi
Away:		1	2	50.0	Away:		2	2	100.0		Away:	0	0	ero D	ivi	0	0	ero Divi
Situation		<u>iF</u>	<u>%</u>	GA	<u>%</u> 50.0	2 2	<u>GF</u> 0	<u>%</u> 0.0		<u>GA</u>	<u>%</u>	5 a.e. (•.	<u>GF</u> 0	<u>%</u>		<u>GA</u>	<u>%</u>
5 on 5: 5 on 4:	3	1 3	20.0 60.0	3 1	50.0 16.7	3 on 3: 3 on 4:	-	0.0		1 0	16.7 0.0	5 on 6 6 on 4		0	0.0 0.0		0 1	0.0 16.7
5 on 3:	(0.0	0	0.0	3 on 5:		0.0		0	0.0	4 on 6		0	0.0		0	0.0
4 on 4: 4 on 3:	(0.0 0.0	0 0	0.0 0.0	4 on 5: 6 on 5:		0.0 20.0		0 0	0.0 0.0	3 on 6 Pen. Shots		0 0	0.0 0.0		0 0	0.0 0.0
		-	0.0	Ū	010		-	20.0		Ū	0.0	Total		5	0.0		6	010
Sunday: Wednesda	0-0-0 ay: 0-0-0			Monday: Friday:	0-0-0-0 1-0-0-0		Fuesday: Saturday:	0-0- : 0-0-			2 nd Gam	on 3+ Days R ne of Back-to- ne of Three-in	-Back	: 0-	-0-0-0 -0-0-0 -0-0-0			
October:	1-0-1-0			November		[Decembe											
Home: Away:	1-0-0-0 0-0-0-0			Home: Away:	0-0-0-0 0-0-0-0		Home: Away:	0-0- 0-0-			White S Black Sv	weater: 1-0 weater: 0-0)-1-0)-0-0		lt. Swea pecialty	ater: / Sweate		0-0-0-0 0-0-0-0
January:	0-0-0-0	-		February:	0-0-0-0		March:	0-0-			April:	0-0-0-0						
Home: Away:	0-0-0-0 0-0-0-0			Home: Away:	0-0-0-0 0-0-0-0		Home: Away:	0-0- 0-0-			Home: Away:	0-0-0-0 0-0-0-0						
				•			way.				is (0-0-1-0)		uiu afi a		م ما م سام : سما	- (0,0,0,0)	0)	
Belleville Se Dec. 21 A	way	0-0-0	"	Oct. 22	rd Wolf Pack (C 2 Away)-0-0-0)		Oct. 15			3-2 (OT)	•	-	Home		s (0-0-0-	0)	
Feb. 25 H	lome			Nov. 1 Jan. 7	1 Home Home			Oct. 28 Nov. 25	Away Home				v. 26 o. 1	Away Home				
Bridgeport I	Islanders (0	0-0-0	-0)	Feb. 4	Away			Dec. 31	Away				5. 1 5. 3	Away				
	way lome			Mar. 2 Apr. 14				Jan. 20 Jan. 27	Home Away			5. <i>m</i>	201100	Crunck	ו (0-0-0-	0)		
	way			Apr. 1-	+ Away			Feb. 18	Away			•	1. 18	Home	•	0)		
	lome			Hershe Oct. 29	ey Bears (0-0-0-	-0)		Feb. 22	Home				0.23	Away				
	lome .way			Nov. 5	- 1			Mar. 10 Mar. 19					ar. 18 r. 1	Away Home				
Charlotte Cl	heckers (0.	0-0-0	n)	Nov. 6 Nov. 1				Mar. 25 Mar. 31	Home Away			To	ronto	Marlies	s (0-0-0-l	0)		
Nov. 21 A	way	5 0-1	-,	Nov. 2					-			De	c. 20	Away		-,		
	way lome			Dec. 4 Dec. 16	Away 5 Home			Provide Oct. 23	nce Bruin Away	is (0-0	-0-0)	Ma	ar. 8	Home				
	lome			Dec. 17				Dec. 30	Home			Uti	ica Cor	nets (0	-0-0-0)			
	way			Dec. 27				Feb. 10	Away				t. 17	Away		NDED	2-1*	
	way lome			Jan. 11 Feb. 15				Feb. 11 Mar. 29	Home Home			Ma	ır. 11	Home				
•	lome			Mar. 1				Apr. 7	Away									
Cleveland N	•	-0-0	-0)		Rocket (1-0-0-0)				er Ameri	cans (0-0-0-0)			tic Divi		0-0-1-0		
	lome lome			Oct. 21 Dec. 23		2-1		Jan. 25 Mar 17	Away Home			vs.	North	Divisio	on:	0-0-0-0		
	iome .way*			Dec. 2:	5 Awdy			ividi. 1/	nome									
Mar. 5 A	way											* =	Outdo	oor Clas	sic, First	Energy St	adium	า

TEAM LEADERS AND OTHER STATS

				SEASON	LEADERS			
Points	Alex Nylande	er (4)			GW Goals	Nathan Légaré (1)		
Goals	Alex Nylande	er (2)			Hat Tricks	n/a		
Assists	Alex Nylande	er, Ty Smith	(2)		PIM	Kyle Olson (8)		
PP Goals	Alex Nylande	er (2)			Shots	Drew O'Connor, Ty Sm	ith (9)	
SH Goals	n/a				+/-	three players tied (+1)		
				SHOO	TOUT			
Shooter		G/Sh	%	GDG	Goaltender	Rec.	Sv/Sh	%

	MULTIP		GAME	S		HIGH	S AND LOWS
Player	Total	2 PTS	3 PTS	4 PTS	5+ PTS	Scenario	Instance
Andonovski						Consecutive Games Won	1 , Oct. 21 –
Ansons						Consecutive Games Lost	1 , Oct. 15
Caggiula						Consecutive Games w/ Point	1 , Oct. 15, Oct. 21 –
Devane							
Fedun						Most Goals For, Period	2 , Oct. 21 vs. LAV (1 ST)
Frasca						Most Goals For, Game	2, Oct. 15 vs. LV; Oct. 21 vs. LA
Friedman						Most Goals Against, Period	2 , Oct. 17 at UTC (1 ST)
Glover						Most Goals Against, Game	3 , Oct. 15 vs. LV
Gruden							
Hållander						Most Shots For, Period	15 , Oct. 15 vs. LV (2 ND)
Hanus						Most Shots For, Game	40 , Oct. 15 vs. LV
Houde						Most Shots Against, Period	12 , Oct. 17 at UTC (1 ST)
Kalmikov						Most Shots Against, Game	27, Oct. 21 vs. LAV
Légaré						Fewest Shots For, Period	3 , Oct. 21 vs. LAV (3 RD)
Lizotte						Fewest Shots For, Game	23, Oct. 21 vs. LAV
Maniscalco						Fewest Shots Against, Period	2 , Oct. 17 at UTC (2 ND)
Nylander	1	1				Fewest Shots Against, Game	22, Oct. 15 vs. LV
O'Connor							
Olson						Fastest Goal, Game	7:11, Oct. 21 vs. LAV; A. Nyland
Ortiz						Fastest Goal Against, Game	9:03, Oct. 17 at UTC; N. Hutchis
Ouellet						Fastest Goal, Period	5:35, Oct. 15 vs. LV; A. Nylande
Poulin						Fastest Goal Against, Period	9:03, Oct. 17 at UTC; N. Hutchis
Puustinen							
Reinke						Largest Deficit Erased	1, Oct. 15 vs. LV
Smith		1				Largest Lead Surrendered	n/a
St. Ivany						Most Saves, Game	26, Oct. 21 vs. LAV; D. Tokarsk
Svejkovsky						Most Shots by Player, Game	5, three instances
Swoyer						Most Goals by Player, Game	1 , five instances
			•	•		Most Assists by Player, Game	1, nine instances
						Most Points by Player, Game	2, Oct. 15 vs. LV; A. Nylander
						Longest Point Streak by Player	3 , Oct. 15 – 21; A. Nylander
						· · · · · ·	T. Smith

PENGUINS BY THE NUMBERS...

PENGUINS RECORD WITH PLAYER IN LINEUP

	OVERALL	HOME	AWAY	WHEN SCORING
3 St. Ivany	-	-	-	-
4 Fedun	1-0-1-0	1-0-1-0	-	-
5 Ortiz	-	-	-	-
7 Reinke	1-0-1-0	1-0-1-0	-	-
10 O'Connor	1-0-1-0	1-0-1-0	-	-
14 Frasca	-	-	-	-
15 Swoyer	-	-	-	-
16 Kalmikov	-	-	-	-
17 Ansons	0-0-1-0	0-0-1-0	-	-
18 Caggiula	1-0-1-0	1-0-1-0	-	-
19 Nylander	1-0-1-0	1-0-1-0	-	1-0-1-0
20 Svejkovsky	-	-	-	-
21 Andonovski	1-0-1-0	1-0-1-0	-	-
22 Poulin	1-0-1-0	1-0-1-0	-	0-0-1-0
23 Devane	-	-	-	-
24 Maniscalco	-	-	-	-
28 Sikura	1-0-1-0	1-0-1-0	-	-
34 Légaré	1-0-1-0	1-0-1-0	-	1-0-0-0
39 Olson	1-0-1-0	1-0-1-0	-	-
42 Smith	1-0-1-0	1-0-1-0	-	-
44 Gruden	1-0-0-0	1-0-0-0	-	-
47 Houde	1-0-1-0	1-0-1-0	-	-
48 Puustinen	1-0-1-0	1-0-1-0	-	-
49 Glover	-	-	-	-
51 Hållander	1-0-1-0	1-0-1-0	-	-
52 Friedman	1-0-1-0	1-0-1-0	-	-
53 Josling	-	-	-	-
55 Lizotte	1-0-1-0	1-0-1-0	-	-
58 Hanus	-	-	-	-
61 Ouellet	1-0-1-0	1-0-1-0	-	-

SCORING SPLITS

	HOME	ROAD
3 St. Ivany	-	-
4 Fedun	0G - 0A - 0PTS	0G - 0A - 0PTS
5 Ortiz	-	-
7 Reinke	0G - 0A - 0PTS	0G - 0A - 0PTS
10 O'Connor	0G - 0A - 0PTS	0G - 1A - 1PTS
14 Frasca	-	-
15 Swoyer	-	-
16 Kalmikov	-	-
17 Ansons	0G - 0A - 0PTS	0G - 0A - 0PTS
18 Caggiula	0G - 1A - 1PTS	0G - 0A - 0PTS
19 Nylander	1G - 1A - 2PTS	0G - 1A - 1PTS
20 Svejkovsky	-	0G - 0A - 0PTS
21 Andonovski	0G - 0A - 0PTS	0G - 0A - 0PTS
22 Poulin	1G - 0A - 1PTS	0G - 0A - 0PTS
23 Devane	-	-
24 Maniscalco	-	-
28 Sikura	0G - 0A - 0PTS	0G - 0A - 0PTS
34 Légaré	1G-0A-1PTS	0G - 0A - 0PTS
39 Olson	0G - 0A - 0PTS	0G - 0A - 0PTS
42 Smith	0G - 2A - 2PTS	1G - 0A - 1PTS
44 Gruden	0G - 0A - 0PTS	-
47 Houde	0G - 1A - 1PTS	-
48 Puustinen	0G - 1A - 1PTS	0G - 0A - 0PTS
49 Glover	-	-
51 Hållander	0G - 0A - 0PTS	0G - 0A - 0PTS
52 Friedman	0G - 0A - 0PTS	0G - 0A - 0PTS
53 Josling	-	-
55 Lizotte	0G - 0A - 0PTS	0G - 0A - 0PTS
58 Hanus	-	-
61 Ouellet	0G - 1A - 1PTS	0G - 0A - 0PTS

THE LAST TIME THE PENGUINS...

Had a Shutout Home Road Were Shut-Out Home Road Shootout Win Home Road Shootout Loss Home Road Won In Overtime Home Road Lost In Overtime Home Road Had a Hat Trick Home Road Allowed a Hat Trick Home Road Had a Penalty Shot Home Road **Opponent Had a Penalty Shot** Home Road Player Had a 5+ Point Game Home Road **Opponent Had a 5+ Point Game** Home Road Had 40+ Shots in a Game Home Road Allowed 40+ Shots in a Game Home Road Had 20+ Shots in a Period Home Road Allowed 20+ Shots in a Period Home Road

April 19, 2022 vs. Hershey (3-0) by Tommy Nappier (24 saves) January 28, 2022 at Cleveland (4-0) by Alex D'Orio (18 saves)

March 18, 2022 vs. Syracuse (0-1) by Max Lagacé (25 saves) April 30, 2022 at Lehigh Valley (0-3) by Felix Sandström (26 saves)

February 19, 2022 vs. Springfield (1-0) (3 rounds - Nappier vs. Hofer) January 18, 2020 at San Antonio (1-0) (3 rounds - DeSmith vs. Husso)

February 23, 2022 vs. Lehigh Valley (0-1) (3 rounds – D'Orio vs. Ustimenko) January 7, 2022 at Utica (1-2) (3 rounds - Nappier vs. Mitens)

April 15, 2022 vs. Hershey (3-2) by Valtteri Puustinen at 1:45 November 23, 2021 at Charlotte (3-2) by Filip Hållander 4:40

October 15, 2022 vs. Lehigh Valley (3-2) by Louie Belpedio at 4:58 March 21, 2021 at Lehigh Valley (5-4) by Tanner Laczynski at 1:08

March 12, 2022 vs. Laval by Sam Poulin February 26, 2022 at Bridgeport by Filip Hållander

November 13, 2021 vs. Charlotte by Cole Schwindt May 9, 2021 at Lehigh Valley by Brennan Saulnier

February 13, 2016 vs. Portland (Carter Rowney vs. Sam Brittain, 19:02 of 3rd - Save) April 24, 2021 at Hershey (Jonathan Gruden vs. Zach Fucale, 14:09 of 3rd - Save)

November 10, 2021 vs. Rochester (Mark Jankowski vs. Filip Lindberg, 3:37 of 1st - Goal) November 3, 2021 at Lehigh Valley (German Rubtsov vs. Louis Domingue 18:53 of 2nd - Save)

February 17, 2010 vs. Albany, Chris Conner (3G-3A) January 23, 2020 at Charlotte, Cole Cassels (2G-3A)

December 4, 1999 vs. Philadelphia, Mark Greig (2G-3A) February 16, 2018 at Rochester, Seth Griffith (2G-3A)

October 15, 2022 vs. Lehigh Valley (40 shots vs. Troy Grosenick / 38 saves) April 9, 2022 at Syracuse (48 shots vs. Max Lagacé / 48 saves)

April 28, 2021 vs. Lehigh Valley (42 shots vs. Alex D'Orio / 41 saves) November 20, 2021 at Providence (43 shots vs. Louis Domingue / 42 saves)

April 2, 2022 vs. Bridgeport (2nd period, 20 shots vs. Jakub Škarek) April 9, 2022 at Syracuse (2nd period, 21 shots vs. Max Lagacé)

October 16, 2019 vs. Binghamton (1st period, 20 shots) January 24, 2020 at Charlotte (3rd Period, 20 Shots) Scored a Shorthanded Goal Home Road Allowed a Shorthanded Goal Home Road Scored an Extra-Attacker Goal Home Road Allowed an Extra-Attacker Goal Home Road Scored 7+ Goals in a Game Home Road Allowed 7+ Goals in a Game Home Road Scored 5+ Goals in a Period Home Road Allowed 5+ Goals in a Period Home Road Scored 2+ Goals in a Minute or Less Home Road Allowed 2+ Goals in a Minute or Less Home Road Goalie had 40+ Saves Home Road **Opposing Goalie had 40+ Saves** Home Road Goalie had an assist Home Road Goalie scored a goal Home Road

April 16, 2022 vs. Hershey (Michael Chaput - 18:40 of 2nd) February 8, 2019 at Milwaukee (Sam Miletic - 10:02 of 2nd)

November 13, 2021 vs. Charlotte (Cole Schwindt - 14:14 of 1st) January 29, 2022 at Cleveland (Brendan Gaunce - 7:42 of 2nd & Liam Foudy - 11:53 of 3rd)

October 15, 2022 vs. Lehigh Valley (Sam Poulin - 19:59 of 3rd in 3-2 Pens OT Loss) March 6, 2022 at Providence (Valtteri Puustinen - 19:56 of 3rd in 5-4 Pens OT Loss)

October 21, 2022 vs. Laval (Gabriel Bourque - 16:57 3rd in 2-1 Pens Win) February 22, 2022 at Hershey (Brian Pinho - 19:00 of 3rd in 3-1 Pens Win)

April 2, 2022 vs. Bridgeport (9-2 Win) December 29, 2018 at Lehigh Valley (7-3 Win)

November 23, 2011 vs. Syracuse (5-7 Loss) December 18, 2021 at Hershey (3-8 Loss)

April 4, 2022 vs. Bridgeport (2nd Period, 5 goals) November 15, 2015 at Hartford (2nd Period, 5 goals)

March 24, 2021 vs. Syracuse (1st Period, 6 goals) April 12, 2019 at Utica (2nd Period, 6 goals)

April 2, 2022 vs. Bridgeport, Sam Poulin & Jamie Devane (0:20) February 12, 2022 at Lehigh Valley, Taylor Fedun & Nathan Légaré (0:34)

November 27, 2021 vs. Providence, Zach Senyshyn & Jack Studnicka (0:48) February 15, 2022 at Charlotte, Max McCormick & Cale Fleury (0:55)

April 28, 2021 vs. Lehigh Valley, Alex D'Orio (41 saves) November 20, 2021 at Providence, Louis Domingue (42 saves)

November 10, 2021 vs. Rochester, Ukko-Pekka Luukkonen (41 saves) April 9, 2022 at Syracuse, Max Lagacé (48 saves)

March 8, 2020 vs. Bridgeport (Dustin Tokarski) November 10, 2018 at Hartford (Anthony Peters)

n/a November 14, 2018 at Springfield (Tristan Jarry)

PENALTY SHOTS

		PENALTY SHOTS FOR		
Date	Орр.	Shooter	Goalie	Result
		N/A		
		00/00		
	PE	ENALTY SHOTS AGAIN	ST	

WILKES-BARRE/SCRANTON PENGUINS ALL-TIME RECORDS

POINTS (SEASON)	
1 Janne Pesonen (2008-09)	82
2 Jeff Taffe (2008-09)	75
3 Dustin Jeffrey (2009-10)	71
4 Toby Petersen (2000-01)	67
5 Toby Petersen (2002-03)	66
6 Daniel Sprong (2017-18)	65
T-7 Michel Ouellet (2004-05)	63
T-7 Tom Kostopoulos (2002-03)	63
9 Kris Beech (2002-03)	62
10 Tim Brent (2007-08)	61

GOALS (SEASON)	
1 Chris Minard (2008-09)	34
T-2 Daniel Sprong (2017-18)	32
T-2 Janne Pesonen (2008-09)	32
T-4 Michel Ouellet (2004-05)	31
T-4 Toby Petersen (2002-03)	31
T-6 Jonathan Filewich (2006-07)	30
T-6 Michel Ouellet (2003-04)	30
T-6 John Slaney (1999-00)	30
five players tied	27

ASSISTS (SEASON)	
T-1 Janne Pesonen (2008-09)	50
T-1 Jeff Taffe (2008-09)	50
3 Kris Beech (2004-05)	48
4 Dustin Jeffrey (2009-10)	47
5 Tim Brent (2007-08)	43
T-6 Will O'Neill (2015-16)	42
T-6 Tom Kostopoulos (2002-03)	42
8 Toby Petersen (2000-01)	41
9 John Slaney (2000-01)	38
T-10 three players tied	37

	PLUS/MINUS (SEASON)	
1	Ben Lovejoy (2008-09)	+42
2	Joey Mormina (2008-09)	+37
3	David Warsofsky (2016-17)	+30
4	Robert Bortuzzo (2010-11)	+28
T-5	Ethan Prow (2010-11)	+26
T-5	Taylor Chorney (2014-15)	+26
T-7	Josh Archibald (2016-17)	+25
T-7	Brian Dumoulin (2014-15)	+25
T-7	Corey Potter (2010-11)	+25
T-10	Teddy Blueger (2016-17)	+24
T-10	Alain Nasreddine (2005-06)	+24

1 Tom Kostopoulos	
	469
2 Tomáš Surový	178
3 Toby Petersen	177
4 Dustin Jeffrey	168
5 Shane Endicott	166
6 Jean-Sébastien Dea	163
7 Kris Beech	150
8 Matt Murley	145
9 Michel Ouellet	144
10 Éric Meloche	138

GOALS (CAREER)	
1 Tom Kostopoulos	186
2 Tomáš Surový	89
3 Tim Wallace	75
4 Shane Endicott	73
T-5 Jean-Sébastien Dea	72
T-5 Toby Petersen	72
7 Michel Ouellet	71
8 Jonathan Filewich	64
9 Éric Meloche	61
10 Eric Tangradi	60

ASSISTS (CAREER)	
1 Tom Kostopoulos	283
2 Dustin Jeffrey	113
3 Toby Petersen	105
4 Kris Beech	97
5 Ryan Stone	95
6 Shane Endicott	93
7 Jean-Sébastien Dea	91
8 Tomáš Surový	89
9 Matt Murley	87
10 two players tied	83

	PLUS/MINUS (CAREER)	
1	Teddy Blueger	+58
2	Ben Lovejoy	+57
3	Robert Bortuzzo	+54
T-4	Nick Johnson	+46
T-4	Joey Mormina	+46
6	Brian Strait	+45
7	Alain Nasreddine	+44
T-8	Jean-Sébastien Dea	+41
T-8	Carter Rowney	+41
10	Tim Wallace	+40

GAMES PLAYED	
1 Tom Kostopoulos	658
2 Rob Scuderi	305
3 Tim Wallace	304
4 Shane Endicott	292
5 Jean-Sébastien Dea	288
6 Dennis Bonvie	285
7 Zach Sill	277
8 Ross Lupaschuk	271
9 Matt Hussey	269
10 Brendan Buckley	268

GAME-WINNING GOALS	
1 Tom Kostopoulos	24
2 Jean-Sébastien Dea	15
T-3 Tomáš Surový	14
T-3 Scott Wilson	14
5 Michel Ouellet	13
T-6 Dustin Jeffrey	12
T-6 Tim Wallace	12
T-6 Nick Johnson	12
T-9 Dominik Simon	11
T-9 Toby Petersen	11

PENALTY MINUTES (SEASON)	
1 Dennis Bonvie (2005-09)	431
2 Darcy Verot (2001-02)	387
3 Steve Parsons (2001-02)	366
4 Darcy Verot (2000-01)	347
5 Jason MacDonald (2008-09)	330
T-6 Daniel Carcillo (2005-06)	311
T-6 David Kočí (2004-05)	311
8 David Kočí (2003-04)	298
9 Jason MacDonald (2000-01)	290
10 Bobby Farnham (2014-15)	274

PENALTY MINUTES (CAREER)	
1 Dennis Bonvie	1284
2 Tom Kostopoulos	881
3 Darcy Verot	830
4 David Kočí	770
5 Jason MacDonald	757
6 Bobby Farnham	666
7 Pierre-Luc Létourneau-Leblond	500
8 Daniel Carcillo	494
9 Ross Lupaschuk	433
10 Deryk Engelland	405

All-Time Stats continued...

1 Chris Minard (2008-09) 21 2 Janne Pesonen (2008-09) 14 T 2 Chris Minard (2008-09) 14	
	L
T. 2. Chuis Minard (asso as)	1
T-3 Chris Minard (2008-09) 13	3
T-3 Greg Crozier (2008-09) 13	3
T-5 Geoff Walker (2008-09) 12	2
T-5 Jonathan Filewich (2008-09) 12	2
T-5 Michel Ouellet (2008-09) 12	2
T-5 Toby Petersen (2008-09) 12	2
T-9 five players tied 11	L

	POWER PLAY GOALS (C	AREER)
1	Tom Kostopoulos	69
2	Chris Minard	34
3	Toby Petersen	28
4	Tomáš Surový	27
T-5	Shane Endicott	24
T-5	Michel Ouellet	24
T-7	Greg Cozier	23
T-7	Eric Tangradi	23
T-9	Kris Beech	22
T-9	Erik Christensen	22

	SHORTHANDED GOALS (SEASO	N)
1	Dustin Jeffrey (2010-11)	6
2	Billy Tibbetts (2001-02)	5
T-3	Jean-Sébastien Dea (2017-18)	4
T-3	Josh Archibald (2016-17)	4
T-3	Bryan Lerg (2011-12)	4
T-3	Tim Wallace (2009-10)	4
T-3	Connor James (2008-09)	4
T-3	Stephen Dixon (2006-07)	4
T-9	four players tied	3

GOALIE GAMES PLAYED (SEASON)				
1 Marc-André Fleury (2004-05)	54			
2 John Curry (2008-09)	50			
T-3 Jeff Zatkoff (2012-13)	49			
T-3 Dany Sabourin (2005-06)	49			
T-5 Brad Thiessen (2010-11)	46			
T-5 John Curry (2009-10)	46			
T-5 Sébastien Caron (2001-02)	46			
8 Andy Chiodo (2003-04)	44			
T-9 Brad Thiessen (2011-12)	41			
T-9 John Curry (2010-11)	41			

GOALIE GAMES PLAYED (CAREER)				
1 John Curry	177			
2 Brad Thiessen	149			
3 Tristan Jarry	141			
4 Sébastien Caron	123			
5 Casey DeSmith	103			
6 Jeff Zatkoff	86			
7 Jeff Drouin-Deslauriers	80			
8 Andy Chiodo	72			
T-9 three players tied	71			

SHORTHANDED GOALS (CAREE	R)
1 Dustin Jeffrey	10
T-2 Tim Wallace	6
T-2 Billy Tibbetts	6
T-2 Bryan Lerg	6
T-2 Brian Gibbons	6
T-2 Stephen Dixon	6
T-7 Tom Kostopoulos	5
T-7 Josh Archibald	5
T-7 Shane Endicott	5
T-7 Conor James	5

WINS (SEASON)	
1 Brad Thiessen (2010-11)	35
2 John Curry (2008-09)	33
3 Dany Sabourin (2005-06)	30
4 Tristan Jarry (2016-17)	28
T-5 Jeff Zatkoff (2012-13)	26
T-5 Marc-André Fleury (2004-05)	26
7 Matt Murray (2014-15)	25
8 John Curry (2007-08)	24
T-9 four players tied	23

WINS (CAREER)	
1 John Curry	103
2 Brad Thiessen	88
3 Tristan Jarry	77
4 Casey DeSmith	57
5 Sébastien Caron	48
6 Matt Murray	45
7 Jeff Zatkoff	44
8 Jeff Drouin-Deslauriers	42
9 Marc-André Fleury	39
10 Dany Sabourin	38

SHUTOUTS (SEASON)				
1 Matt Murray (2014-15)	12			
2 Brad Thiessen (2010-11)	7			
T-3 Tristan Jarry (2015-16)	5			
T-3 Jeff Zatkoff (2010-11)	5			
T-3 Scott Munroe (2011-12)	5			
T-3 Marc-André Fleury (2004-05)	5			
T-6 nine players tied	4			

	SHUTOUTS (CAREER)	
1	Brad Thiessen	17
2	Matt Murray	16
T-3	Sébastien Caron	10
T-3	John Curry	10
5	Tristan Jarry	9
6	Jeff Zatkoff	8
7	Andy Chiodo	7
8	Casey DeSmith	6
T-9	four players tied	5

WILKES-BARRE/SCRANTON PENGUINS LEADERS BY SEASON

Skaters

	GO/	ALS	ASSI	STS	POI	NTS
1999-00	30	John Slaney	33	Martin Sonnenberg	60	John Slaney
2000-01	26	Toby Petersen	41	Toby Petersen	67	Toby Petersen
2001-02	27	Tom Kostopoulos	30	Martin Sonnenberg	53	Tom Kostopoulos
2002-03	31	Toby Petersen	42	Tom Kostopoulos	66	Toby Petersen
2003-04	30	Michel Ouellet	29	Patrick Boileau, Toby Petersen	49	Michel Ouellet
2004-05	31	Michel Ouellet	48	Kris Beech	63	Michel Ouellet
2005-06	24	Erik Christensen	30	Matt Hussey	51	Matt Hussey
2006-07	30	Jonathan Filewich	36	Rob Schremp	56	Jonathan Filewich, Kyle Brodziak
2007-08	25	Chris Minard	43	Tim Brent	61	Tim Brent
2008-09	34	Chris Minard	50	Janne Pesonen, Jeff Taffe	82	Janne Pesonen
2009-10	27	Tim Wallace	47	Dustin Jeffrey	71	Dustin Jeffrey
2010-11	27	Brett Sterling	30	Corey Potter	52	Brett Sterling
2011-12	27	Bryan Lerg, Ben Street	35	Colin McDonald	57	Ben Street
2012-13	23	Trevor Smith	31	Trevor Smith	54	Trevor Smith
2013-14	22	Tom Kostopoulos	30	Brendan Mikkelson	47	Tom Kostopoulos
2014-15	26	Jayson Megna	29	Brian Dumoulin	45	Conor Sheary
2015-16	25	Dominik Simon	42	Will O'Neill	56	Carter Rowney
2016-17	24	Tom Kostopoulos	35	Kevin Porter	54	Tom Kostopoulos
2017-18	32	Daniel Sprong	33	Daniel Sprong	65	Daniel Sprong
2018-19	23	Ryan Haggerty	36	Sam Lafferty	50	Ethan Prow
2019-20	16	Anthony Angello	24	Adam Johnson	34	Adam Johnson
2020-21	10	three players tied	14	Nick Schilkey	23	Josh Currie
2021-22	20	Valtteri Puustinen	34	Juuso Riikola	42	Valtteri Puustinen
2022-23	2	Alex Nylander	2	Alex Nylander, Ty Smith	4	Alex Nylander

Goalies (min. 18 GP)

Joanes (iiii	II. 10 UF	1				
	SAVE 9	%	GOALS	AGAINST AVERAGE	SHU	TOUTS
1999-00	.891	Ryan Bach	3.57	David Weninger	0	n/a
2000-01	.922	Rich Parent	2.35	Rich Parent	4	Sébastien Caron
2001-02	.903	Sébastien Caron	3.12	Sébastien Caron	1	Sébastien Caron
2002-03	.904	Sébastien Caron	3.11	Sébastien Caron	1	Sébastien Caron
2003-04	.908	Andy Chiodo	2.40	Andy Chiodo	4	Andy Chiodo
2004-05	.921	Dany Sabourin	2.24	Dany Sabourin	5	Marc-André Fleury
2005-06	.922	Dany Sabourin	2.26	Dany Sabourin	4	Dany Sabourin
2006-07	.908	Jeff Drouin-Deslauriers	2.47	Jeff Drouin-Deslauriers	4	Jeff Drouin-Deslauriers
2007-08	.915	John Curry	2.23	John Curry	3	John Curry
2008-09	.914	John Curry	2.38	John Curry	4	John Curry, Adam Berkhoel
2009-10	.914	Brad Thiessen	2.45	Brad Thiessen	4	Brad Thiessen
2010-11	.922	Brad Thiessen	1.94	Brad Thiessen	7	Brad Thiessen
2011-12	.907	Scott Munroe	2.52	Scott Munroe	5	Scott Munroe
2012-13	.920	Jeff Zatkoff	1.93	Jeff Zatkoff	5	Jeff Zatkoff
2013-14	.932	Peter Mannino	1.56	Peter Mannino	4	Peter Mannino
2014-15	.941	Matt Murray	1.58	Matt Murray	12	Matt Murray
2015-16	.931	Matt Murray	2.01	Matt Murray	5	Tristan Jarry
2016-17	.926	Casey DeSmith	2.01	Casey DeSmith	3	Tristan Jarry
2017-18	.910	Casey DeSmith	2.71	Anthony Peters	2	Casey DeSmith
2018-19	.915	Tristan Jarry	2.66	Tristan Jarry	1	Tristan Jarry, Anthony Peters
2019-20	.924	Dustin Tokarski	1.97	Dustin Tokarski	3	Casey DeSmith
2021-22	.924	Louis Domingue	2.41	Louis Domingue	1	Alex D'Orio, Tommy Nappier

MILESTONE TRACKER

- Jamie Devane: 7 games away from 400 AHL games played.
- Drake Caggiula: 8 points away from 100 professional points.
- Drake Caggiula: 19 games away from 300 professional games played.
- Taylor Fedun: 3 points away from 200 AHL points.
- Alex Nylander: 22 assists away from 100 AHL assists.
- Xavier Ouellet: 12 points away from 200 professional points.
- Xavier Ouellet: 48 games away from 400 AHL games played.
- Valtteri Puustinen: 32 goals away from 100 professional goals.
- Valtteri Puustinen: 30 assists away from 100 professional assists.
- Mitch Reinke: 16 assists away from 100 AHL assists.
- Tyler Sikura: 21 assists away from 100 AHL assists.
- Dustin Tokarski: 6 wins away from 200 AHL wins.

TRANSACTIONS

Date	Action	(Pos.) Player	From	То	Note
Oct. 17	DEL	(D) Chris Ortiz	W-B/Scranton	Wheeling	Assigned on loan to Wheeling (ECHL)
Oct. 19	DEL	(G) Taylor Gauthier	W-B/Scranton	Wheeling	Reassigned by Pittsburgh (NHL) to Wheeling (ECHL)